scientific data



DATA DESCRIPTOR

OPEN A species-level trait dataset of bats in Europe and beyond

Jérémy S. P. Froidevaux et al.#

Knowledge of species' functional traits is essential for understanding biodiversity patterns, predicting the impacts of global environmental changes, and assessing the efficiency of conservation measures. Bats are major components of mammalian diversity and occupy a variety of ecological niches and geographic distributions. However, an extensive compilation of their functional traits and ecological attributes is still missing. Here we present EuroBaTrait 1.0, the most comprehensive and up-to-date trait dataset covering 47 European bat species. The dataset includes data on 118 traits including genetic composition, physiology, morphology, acoustic signature, climatic associations, foraging habitat, roost type, diet, spatial behaviour, life history, pathogens, phenology, and distribution. We compiled the bat trait data obtained from three main sources: (i) a systematic literature and dataset search, (ii) unpublished data from European bat experts, and (iii) observations from largescale monitoring programs. EuroBaTrait is designed to provide an important data source for comparative and trait-based analyses at the species or community level. The dataset also exposes knowledge gaps in species, geographic and trait coverage, highlighting priorities for future data collection.

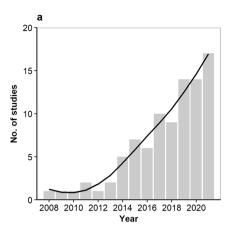
Background & Summary

Functional traits are becoming increasingly important in large-scale ecological and evolutionary analyses, notably because they allow integrating individual-level information to species level¹. Functional traits can be defined as any feature measurable at the individual level that can influence fitness². Trait-based approaches functionally link individual organisms to community structure and dynamics through their physiological, morphological, or life-history attributes³ and facilitate generalisations across species and their assemblages⁴. Trait-based approaches have become increasingly popular in biogeography⁵, community ecology¹, macroecology⁶, evolution⁷, conservation biology⁸ and ecosystem functioning⁹. They are now widely used to estimate biodiversity patterns and trends^{10,11}, as well as to unveil the mechanisms underlying species assemblages¹². By understanding how traits covary and are related to environmental variables we can infer general ecological principles that overcome taxonomic gaps. The use of a species-level trait dataset is particularly relevant when working at the community level and in the context of rapid environmental changes.

With 1,439 species distributed across the globe¹³, bats (order Chiroptera) account for ca. a fifth of global mammalian diversity. While bats are the second richest taxonomic order of mammals, they have been so far understudied compared to other groups¹⁴. In the absence of in-depth knowledge of how species respond to environmental gradients, we can make inferences on understudied species using traits of the most closely related taxa. Trait-based approaches are becoming more common in bat research¹⁵⁻⁹¹ (Fig. 1). For example, Conenna, et al.⁹² investigated the traits that favour bat persistence in arid environments across the globe. Similarly, Blakey, et al.⁹³ investigated traits that explain bat community changes after wildfires. Jung and Threlfall⁵⁵ studied traits relevant for tolerance of urban environments in bats. These studies help overcome the taxonomic knowledge gaps and derive general principles that can explain patterns of bat distribution and abundance, and their responses to the environment. This is especially important in the context of global change, where there is a pressing need for large-scale predictions of biodiversity responses to environmental change⁹⁴.

The application of trait-based approaches in bat research and the inclusion of bats in wider trait-based studies in Europe and elsewhere (Fig. 1) have been limited to date due to lack of relevant and reliable trait data for most bat species. Many European bats have been studied extensively, but the most reliable information on

*A full list of authors and their affiliations appears at the end of the paper.



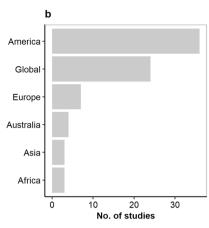


Fig. 1 Number of peer-reviewed studies per year (a) and per geographic area (b) that implemented a trait-based approach to study bats¹⁵⁻⁹¹. Data were extracted from a systematic literature search conducted in Web of Science and Google Scholar on the 15th of November 2021 using the following search string terms: (Bat* OR Chiroptera) AND ("trait-base*" OR "trait diversity" OR "functional diversity" OR trait*). The black solid line represents the LOESS (locally weighted scatterplot smoothing) fit to the observed relationship. See raw data and details in Supplementary Material 1.

their functional traits has been scattered across the scientific and grey literature and unpublished data held by researchers and special interest groups. There are several ongoing national^{95,96} and regional⁹⁷ bat monitoring programs across Europe that are now old enough to provide highly reliable data on population trends and distributions. These programs also collect systematic and standardised data on morphology, echolocation, hibernation patterns and roost selection that are extremely useful to bat functional ecology.

Here, we present EuroBaTrait 1.0, a comprehensive open-access dataset of 118 traits for 47 European bat species built by compiling data from (i) a systematic literature and dataset search, (ii) unpublished data from pan-European bat experts and (iii) large-scale bat monitoring programs in France. EuroBaTrait 1.0 aims to fill the current knowledge gap to facilitate integrative trait-based evolutionary and ecological research on bat species, and mammals more generally, at the European scale and beyond. As our objective was to build a living dataset, EuroBaTrait 1.0 is intended to be updated annually and its geographic and taxonomic scope can be expanded over time.

Methods

Taxon and geographic coverage. Our dataset includes the complete bat fauna of Europe based on the Handbook of the Mammals of Europe⁹⁸. This represents 47 bat species from 12 genera (Table 1). The taxonomic nomenclature follows the Handbook of the Mammals of Europe. The geographic coverage is mainland Europe and European islands, including the British Isles, Mediterranean islands and Macaronesia (Supplementary Material 2). The dataset is based mainly on recent publications, following recent taxonomic revisions (i.e. 2021)¹³

Trait categories. Based on the literature and expert-knowledge, we selected a comprehensive set of relevant traits, including both commonly used and bat-specific traits. These traits reflect a variety of ecological strategies, niches, and functional roles that are routinely collected for bats and other taxa to enable joint analyses with other datasets. Traits were divided into 13 categories: genetic composition (N=9), physiology (N=12), morphology (N=8), acoustic signature (N=14), climatic associations (N=4), foraging habitat (N=29), roost type (N=12), diet (N=7), spatial behaviour (N=7), life history (N=6), pathogens (N=3), phenology (N=2), and distribution (N=5). While in theory a given trait can fall into different categories, we affiliated each trait to a single, most relevant category for clarity and to simplify analysis.

Dataset entry. All traits are given at the species and country/European level in the final dataset, but we also provide individual-level data (when available). Each trait value (i.e. dataset entry) is accompanied (whenever possible and applicable) by (i) a location (x,y coordinates and/or country), (ii) contextual characteristics, (iii) source, and (iv) estimates of precision. For aggregated values such as means and medians, we also provide the number of replicates and a measure of dispersion.

Data sources and acquisition. We followed three strategies to compile the EuroBaTrait 1.0 dataset. First, we conducted a systematic literature and dataset search and retrieved trait data from published books, taxonomic monographs, scientific articles, online resources, and existing datasets. Second, we put out a call to request unpublished data from European bat experts via the network of COST Action Network CA18107 "ClimBats" (https://climbats.eu/). Third, we used data from two large-scale French standardised bat monitoring programs ("Vigie-Chiro" and "CACCHI" programs; https://www.vigienature.fr/fr/chauves-souris & https://croemer3.wix-site.com/teamchiro/cacchi) to retrieve key traits and to derive traits that could not be collected following the first two strategies. The first version of the trait dataset was finalised after the three strategies had been completed for all taxa.

Family	Species: scientific name	Species: vernacular name	Taxon URI
Miniopteridae	Miniopterus schreibersii	Schreibers' bent-winged bat	https://www.gbif.org/species/9796816
Molossidae	Tadarida teniotis	European free-tailed bat	https://www.gbif.org/species/2433009
Pteropodidae	Rousettus aegyptiacus	Egyptian fruit bat	https://www.gbif.org/species/2432953
Rhinolophidae	Rhinolophus blasii	Blasius' horseshoe bat	https://www.gbif.org/species/2432666
Rhinolophidae	Rhinolophus euryale	Mediterranean horseshoe bat	https://www.gbif.org/species/2432621
Rhinolophidae	Rhinolophus ferrumequinum	Greater horseshoe bat	https://www.gbif.org/species/2432655
Rhinolophidae	Rhinolophus hipposideros	Lesser horseshoe bat	https://www.gbif.org/species/2432614
Rhinolophidae	Rhinolophus mehelyi	Mehely's horseshoe bat	https://www.gbif.org/species/2432667
Vespertilionidae	Barbastella barbastellus	Barbastelle bat	https://www.gbif.org/species/2432582
Vespertilionidae	Eptesicus anatolicus	Anatolian serotine bat	https://www.gbif.org/species/5787592
Vespertilionidae	Eptesicus bottae	Botta's serotine bat	https://www.gbif.org/species/2432346
Vespertilionidae	Eptesicus isabellinus	Isabelline serotine bat	https://www.gbif.org/species/5787585
Vespertilionidae	Eptesicus nilssonii	Northern bat	https://www.gbif.org/species/7261816
Vespertilionidae	Eptesicus serotinus	Common serotine bat	https://www.gbif.org/species/2432359
Vespertilionidae	Hypsugo savii	Savi's pipistrelle	https://www.gbif.org/species/7261861
Vespertilionidae	Myotis alcathoe	Alcathoe bat	https://www.gbif.org/species/4266346
Vespertilionidae	Myotis bechsteinii	Bechstein's bat	https://www.gbif.org/species/2432427
Vespertilionidae	Myotis blythii	Lesser mouse-eared bat	https://www.gbif.org/species/2432414
Vespertilionidae	Myotis brandtii	Brandt's bat	https://www.gbif.org/species/7261875
Vespertilionidae	Myotis capaccinii	Long-fingered bat	https://www.gbif.org/species/2432430
Vespertilionidae	Myotis crypticus	Cryptic myotis	https://www.gbif.org/species/9918569
Vespertilionidae	Myotis dasycneme	Pond bat	https://www.gbif.org/species/2432452
Vespertilionidae	Myotis daubentonii	Daubenton's bat	https://www.gbif.org/species/2432439
Vespertilionidae	Myotis davidii	David's myotis	https://www.gbif.org/species/4266349
Vespertilionidae	Myotis emarginatus	Geoffroy's bat	https://www.gbif.org/species/2432470
Vespertilionidae	Myotis escalerai	Escalera's bat	https://www.gbif.org/species/8181305
Vespertilionidae	Myotis myotis	Greater mouse-eared bat	https://www.gbif.org/species/2432416
Vespertilionidae	Myotis mystacinus	Common whiskered bat	https://www.gbif.org/species/9754263
Vespertilionidae	Myotis nattereri	Natterer's bat	https://www.gbif.org/species/2432389
Vespertilionidae	Myotis punicus	Maghreb mouse-eared bat	https://www.gbif.org/species/4266337
Vespertilionidae	Nyctalus azoreum	Azorean bat	https://www.gbif.org/species/5218523
Vespertilionidae	Nyctalus lasiopterus	Greater noctule	https://www.gbif.org/species/5218525
Vespertilionidae	Nyctalus leisleri	Leisler's noctule	https://www.gbif.org/species/5218522
Vespertilionidae	Nyctalus noctula	Common noctule	https://www.gbif.org/species/5218524
Vespertilionidae	Pipistrellus kuhlii	Kuhl's pipistrelle	https://www.gbif.org/species/5218464
Vespertilionidae	Pipistrellus maderensis	Madeira pipistrelle	https://www.gbif.org/species/5218476
Vespertilionidae	Pipistrellus nathusii	Nathusius' pipistrelle	https://www.gbif.org/species/5218471
Vespertilionidae	Pipistrellus pipistrellus	Common pipistrelle	https://www.gbif.org/species/5218465
Vespertilionidae	Pipistrellus pygmaeus	Soprano pipistrelle	https://www.gbif.org/species/5707150
Vespertilionidae	Plecotus auritus	Brown long-eared bat	https://www.gbif.org/species/5218507
Vespertilionidae	Plecotus austriacus	Gray long-eared bat	https://www.gbif.org/species/5739437
Vespertilionidae	Plecotus gaisleri	Gaisler's long-eared bat	https://www.gbif.org/species/10893276
Vespertilionidae	Plecotus kolombatovici	Balkan long-eared bat	https://www.gbif.org/species/5739445
Vespertilionidae	Plecotus macrobullaris	Alpine long-eared bat	https://www.gbif.org/species/5787719
Vespertilionidae	Plecotus sardus	Sardinian long-eared bat	https://www.gbif.org/species/5739436
Vespertilionidae	Plecotus teneriffae	Tenerife long-eared bat	https://www.gbif.org/species/5218519
Vespertilionidae	Vespertilio murinus	Parti-coloured bat	https://www.gbif.org/species/2432564
L	1	1	

Table 1. List of the 47 bat species included in EuroBaTrait 1.0.

Literature and dataset search. We conducted the literature and dataset search using Web of Science and Google Scholar. We implemented a multi-step approach to target our search. In step 1, we based our search at the trait category level using the search string "(Bat* OR Chiroptera)" in addition to the name of a given trait category (see section 2.2 Trait categories) (e.g. "(Bat* OR Chiroptera)" and "acoustic*"). In step 2, we looked for each specific trait name (e.g. "(Bat* OR Chiroptera)" and "call duration"). In step 3, we focused our search on missing data. For this we used as a search string the name of the missing trait and the Latin name of the target bat species (e.g. "Plecotus auritus" and "call duration"). Altogether, we included trait data from six published books, nine taxonomic monographs, 378 scientific articles (published in indexed journals that were checked using

clarivate https://mjl.clarivate.com/), 84 articles from the grey literature, 19 unpublished data sources, and three datasets (AnAge⁹⁹, date of access: 02/02/2021, IUCN¹⁰⁰, date of access: 20/01/2021; DBatVir¹⁰¹, date of access: 18/01/2021).

ClimBats COST Action network. Morphological measures taken from bats captured for research and monitoring are rarely published, so we asked European bat experts to provide data for traits that are usually not found in the literature. We contacted experts through the ClimBats network (representing 28 countries and ca. 100 experts), organised meetings to explain the project goals, and asked for raw or summarised unpublished trait data (e.g. morphological measurements). Data were also provided by the UK Bat Conservation Trust National Bat Monitoring Programme (https://www.bats.org.uk/our-work/national-bat-monitoring-programme). In total, we retrieved 279 trait values (i.e. dataset entry) for two morphological traits (mean forearm length and body mass) measured on 37 species in 12 countries (Bulgaria, Germany, Ireland, Italy, Luxembourg, Moldova, Norway, Poland, Portugal, Slovakia, Spain and the United Kingdom).

Large-scale bat monitoring programs. We used "CACCHI" (capture data) and the French national-scale citizen-science bat monitoring program "Vigie-Chiro" (acoustic data) which are coordinated by the French National Museum of Natural History (MNHN) to retrieve data on key traits and identify missing ones. CACCHI is a French bat monitoring program that aims to achieve national consistency regarding technical and ethical aspects of capture practices and data collection. French bat workers contribute to this program by providing data collected in a local context, thus giving the opportunity to build a dataset on a large spatio-temporal scale. We retrieved four traits from CACCHI, including mean forearm length and body mass (>60,000 and >6,000 dataset entries, respectively). Vigie-Chiro is one of the largest citizen-science bat monitoring programs in Europe with a standardized stationary point survey (among three) corresponding to a total of 16,349 sites acoustically monitored during 2015–2021 by >500 participants (see an overall description of Vigie-Chiro in Supplementary Material 3). We retrieved 33 species-level traits from the data collected by Vigie-Chiro, including acoustic signature, climatic associations, foraging habitat, and phenology (see full details in Supplementary Material 3). In brief, traits related to acoustic signature (i.e. buzz duration, buzz peak frequency, buzz rate, call duration, call maximum/minimum frequency, call frequency at half call duration, call peak frequency, call slope and interpulse interval) were directly extracted from the reference library of calls using TADARIDA software¹⁰². For traits related to climatic associations (i.e. responses to nightly temperature, precipitation, and wind speed) and foraging habitats (i.e. responses to deciduous forest, coniferous forest, dense urban area, freshwater, cropland and grassland at three spatial scales (50 m, 500 m and 5000 m radius buffer scale)), we used data from the stationary point protocol. We conducted a series of univariate generalized linear mixed models ('glmmTMB' R package¹⁰³) with species-specific bat activity as response variables and foraging habitat and weather conditions as explanatory ones. The latter were standardized (mean = 0, SD = 1) and we extracted the slope of the relationship to inform the trait value. Finally, we derived the traits related to phenology (Kurtosis index and Skewness index of the seasonal activity pattern) with the 'moments' R package ¹⁰⁴, which required plotting bat activity obtained from the stationary point protocol as a function of Julian day.

Data Records

The EuroBaTrait 1.0 dataset is available at figshare ¹⁰⁵ and through the R Shiny App (https://jasja.shinyapps.io/ClimBats/) under the terms of a Creative Commons Attribution 4.0 International waiver. The CC-BY-4.0 waiver facilitates the discovery, re-use, and citation of the dataset. As this is a dynamic and living dataset, future updates of the dataset will be made directly on figshare and associated R Shiny App. We will follow the same technical validation as described hereafter.

Dataset structure. We followed the general recommendations proposed by Schneider, *et al.*¹⁰⁶ to organise the dataset. The dataset consists of 16 tables linked by unique identifiers. The "Taxon" table includes the full scientific name and family of all taxa and a uniform resource identifier linked to GBIF (https://www.gbif.org/, Table 1). The "Trait description" table represents the metadata, in which we describe the different traits (name, category, unit, data type) and define each trait following (when available) current glossaries (e.g. we followed Blatteis, *et al.*¹⁰⁷ for physiology). The "Trait reference" table lists the full references used to build the dataset. The dataset also includes one table per trait category – namely, genetic composition, physiology, morphology, acoustic signature, climatic associations, foraging habitat, roost type, diet, spatial behaviour, life history, pathogens, phenology, and distribution – with the core observation values (SD, CV and N referring to standard deviation, coefficient of variation and sample size, respectively) and associated information. We decided not to impute missing values to highlight research gaps and data needs.

Dataset completeness. Assessing dataset completeness is crucial for identifying knowledge gaps and highlighting future data collection priorities. The overall completeness of the dataset can be assessed based on species coverage, geographic coverage, and trait resolution. The EuroBaTrait 1.0 dataset has broad taxonomic coverage (Fig. 2). At the trait category level, the species coverage of trait information is (i) complete or nearly complete (i.e. at least one trait from these categories encompasses >95% of the species) for foraging habitat (100%), distribution (100%), acoustic signature (98%), roost type (98%), genetic composition (96%) and morphology (96%), (ii) moderately complete (between 75% and 95%) for life history (94%) and pathogens (72%), and (iii) at a low level of completeness (<75%) for spatial behaviour (66%), climatic associations (60%), phenology (60%) and physiology (55%). Note that the number of traits documented differ greatly amongst trait categories (see section 2.2 Trait categories and Fig. 2). At the trait level, species coverage ranges from 100% (e.g. geographic range in

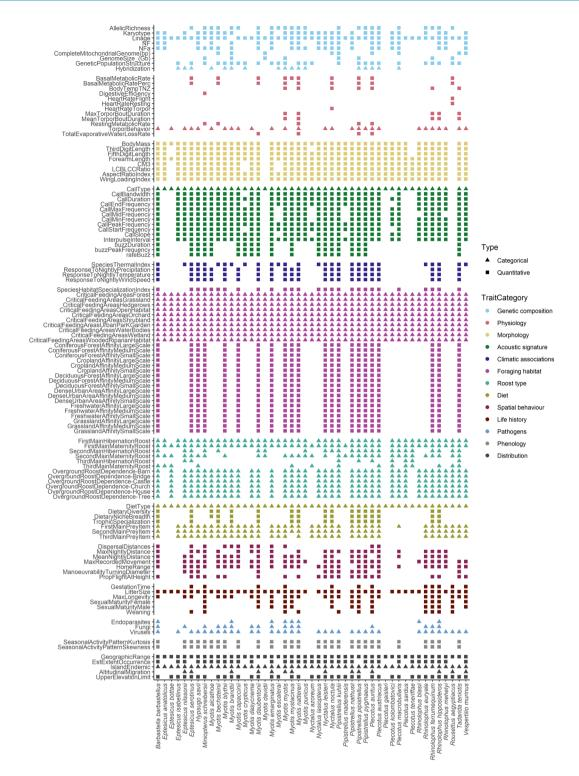


Fig. 2 Trait by species matrix illustrating the EuroBaTrait 1.0 dataset completeness.

distribution) to 2% (e.g. heart rate during flight or rest in physiology). The physiology category has the lowest number of traits covered per species (Fig. 2) and it is evident that more research effort is needed to improve our knowledge on bat physiology. Regardless of trait type, we lack information on the four island endemic species (*Nyctalus azoreum*, *Pipistrellus maderensis*, *Plecotus sardus*, and *Plecotus teneriffae*) with >75% of traits missing for these species. Regarding geographic coverage, there is a clear longitudinal bias for many trait categories with most data originating from Western Europe (Fig. 3). Nevertheless, this bias is more evident for some traits (e.g. foraging habitat and spatial behaviour) than others (e.g. roost type and pathogens, Supplementary Material 4) because few traits and species have been comprehensively measured in many locations throughout Europe. Finally, when looking at the trait resolution, quantitative data (continuous and discrete) were available

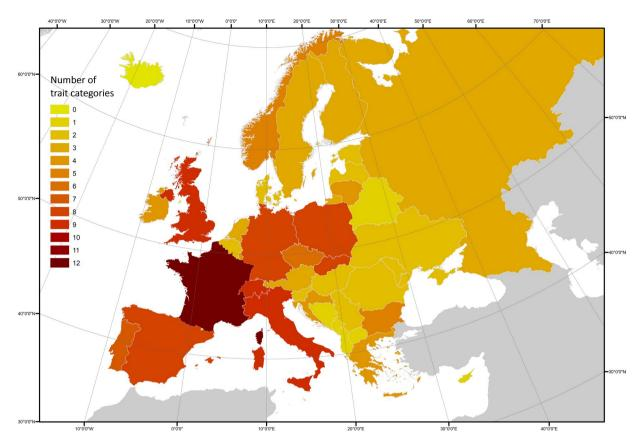


Fig. 3 Number of trait categories (genetic composition, physiology, morphology, acoustic signature, climatic associations, foraging habitat, roost type, diet, spatial behaviour, life history, pathogens, phenology, and distribution) provided at the country level across all species. For sake of clarity and for highlighting gaps in geographic coverage, we did not consider in this map traits provided across a given species' range or at regional level. Details on each trait category are provided in Supplementary Material 4.

for 71% of the traits. This proportion, however, largely varies between trait categories (e.g. 0% for roost and 100% for morphology). Increasing species and geographic coverage as well as trait resolution (from categorical to quantitative data, whenever possible) remains a real challenge that needs to be overcome to implement a more robust trait-based approach¹⁰⁸. To that end, enhancing collaboration among researchers/practitioners is the way forward, as witnessed here with the collection of the largest morphological dataset on bats in Europe if not in the world (measurements on body mass of ca. 55,000 individuals from 37 species and forearm length of ca. 120,000 individuals from 39 species).

Current limitations. We acknowledge that many traits could not be compiled for the EuroBaTrait dataset 1.0 at their finest resolution. This is particularly the case for the diet trait category. There are many published and unpublished studies in different languages depicting European bat diets using traditional (e.g. microscopic faecal or stomach content analysis) or molecular (e.g. DNA metabarcoding) methods. However, gathering such a large amount of information at the highest resolution was not feasible at this stage, and we aim to provide a much more comprehensive treatment of this trait category in future releases of the EuroBaTrait dataset.

Trait quality, here defined as the degree of confidence in a trait value, is another important component to consider when assessing dataset completeness. However, evaluation of trait quality is subject to a certain degree of subjectivity. To allow future users of the dataset to evaluate trait information quality, we provide for each trait value the original sources and contextual characteristics that may include (when available) sample size (e.g. number of individuals) associated with the trait values. For quantitative continuous data, we also derived the coefficient of variation as a standardised measure of dispersion of the values around the mean.

Data visualization. We created a R Shiny app to help the users visualizing the trait data. It is freely accessible at the following URL: https://jasja.shinyapps.io/ClimBats/.

Technical Validation

We employed two main strategies to ensure the accuracy in the data included in the EuroBaTrait 1.0 dataset. First, we looked for erroneous data in the dataset using a series of plots (e.g. boxplots and frequency histograms to detect potential outliers across species in continuous data) alongside traditional statistical validation techniques (e.g. outlier test) in R v4.1.1¹⁰⁹. When an outlier was detected, we looked at the original sources and cross-checked with other sources (e.g. Handbook of the Mammals of Europe) the plausibility and reliability of the observation. Second, we asked several experts to conduct data quality control and error detection in their field of expertise. Experts on a given bat species revised the trait associated with that species, while experts on a given trait category revised all traits from that category. This allowed us to cross validate the full dataset. Furthermore, as we provide the original references for each trait value collected during the literature and dataset search and describe in detail the methods used for the traits computed with data from the large-scale bat monitoring programs, users can assess the validity and accuracy of the original sources (note that >75% of our data sources are peer-reviewed articles published in indexed scientific journals) and method used. Finally, we strongly encourage users to report any errors and additional data sources directly to the corresponding authors. As it is a living dataset, the inclusion of new data will rigorously follow the same technical validation as described above.

Usage Notes

Overview. Here we present the first comprehensive dataset of functional traits in European bats (Fig. 4). The dataset has numerous applications in community ecology, macroecology, biogeography, conservation biology, ecophysiology, evolutionary biology, and virology/epidemiology for species and/or community approaches. For example, the dataset enables researchers to investigate functional redundancy and complementarity of coexisting bat species, to establish linkages among functional traits, as well as between functional traits and ecosystem functioning, and to assess trait-environment relationships and their impacts on bat distributional patterns⁹². This in turn is relevant for addressing relevant questions in conservation and global change biology. The paucity of trait data on bats has, until now, prevented the testing of large-scale correlations between the intrinsic characteristics of species and major drivers of decline in this taxon^{11,110,111}. The EuroBaTrait dataset will contribute to assessing and quantifying the role of each trait in determining bats' risk of extinction.

EuroBaTrait is also designed to be used to investigate functional responses of bat assemblages to various environmental drivers of change and their impacts on ecosystem functions and services⁵. This could be done by relating environmental variables or processes to traits, i.e. either by calculating complementary and integrative functional diversity metrics such as functional richness, evenness or dispersion 112 or by computing individual Community-Weighted Mean trait values¹¹³. Such trait-based approaches allow the inference of several key properties of bat communities including effective functional originality based on both rarity and distinctiveness of species in functional trait spaces to better support bat conservation programmes 114,115. Three-table ordination methods can also be used to directly link bat trait syndromes to spatial or temporal environmental gradients (e.g. ^{43–48}). These trait-based analyses constitute a methodological corpus that is still seldom used by bat ecologists, while it can provide a relevant standard analysis approach to study the response of bat functional diversity and trait assemblages to bioclimatic variables, or environmental degradation and conservation measures (Fig. 1; see for example 17,20,30,32,38,41,51,67,83,89,116). Finally, bats are increasingly acknowledged for performing key ecological functions in semi-natural habitats as well as in production forests and agroecosystems, that ultimately provide valuable ecosystem services^{117–120}. As a result, the functional trait-based characterisation of bat communities to determine their role in ecological networks will greatly benefit from the EuroBaTrait dataset in future bat ecological research.

From a static to a dynamic trait dataset. The data descriptor was peer reviewed in 2023 based on the data available on the platform at the time ¹⁰⁵. It is our intention to keep improving and enriching the dataset over time, so while the paper presents version 1, new versions may be released in the future. For this reason, we invite anyone to (i) share their data in a standardized way via the R Shiny app at https://jasja.shinyapps.io/ClimBats/ and (ii) cite the dataset stored at figshare according to the specific version used as well as this publication, when using all or part of the dataset. We also encourage the wider bat research community to build on this first version and engage in updating it via meetings and workshops during dedicated bat congress (e.g. European Bat Research Symposiums).

Towards an open access individual-level trait dataset. We encourage researchers and practitioners to collect, store publicly and publish trait values at the individual level. As most functional traits tend to vary greatly among individuals according to age, sex, condition, state, gene pool and behavioural personality¹²¹, this individual-level variation may persist across time and space and upscale at the local community level (e.g. mean individual specialisation or mean home range size and composition)^{122,123}. Natural populations of a given species are composed of sets of individuals that occupy subsets of the species' niche. For instance, several studies of bats provide evidence of individual specialisation in diet¹²⁴. Furthermore, trait-based approaches accounting for within-individual variation in species traits can inform us about the role of phenotypic plasticity in species' responses to anthropogenic threats and drivers of global change (e.g. 125-127). Within-individual data are particularly valuable in seasonal species like bats, which have to cope with reproduction, hibernation and/or migration. While we acknowledge that some traits can only be measured at the species level, the lack of individual-level trait information we observed during data collection likely arises from the fact that: (i) only summarised information (e.g. mean/median, accompanied with an estimate of precision at best) has traditionally been provided in the published literature, (ii) researchers/practitioners and/or institutions have limited time and resources, as well as almost no formal recognition (although the situation is now improving in many countries), for publishing such data¹²⁸. We provide in Supplementary Material 5 trait information collected at the individual level, but we strongly encourage the bat expert community and associated institutions to share and open their data (FAIR Data principles) to enable the progression from a species-level trait dataset to an individual-level trait dataset.

SCIENTIFIC DATA




Fig. 4 Representativeness of the EuroBaTrait 1.0 dataset. Summary of the 13 trait categories included in the trait dataset and their coverage in terms of number of traits included under the category, number of species and genera with data for at least one of the traits under the category, number of countries with data for at least one trait under the category (regional or global data were not included in these calculations), number of samples (individuals, calls or nights) used to generate values for the traits, and number of data sources on which the trait values are based.

Code availability

The code to create the R Shiny App is available on GitHub (https://github.com/J4SJA/ClimBatsApp).

Received: 27 December 2022; Accepted: 17 April 2023; Published online: 03 May 2023

References

- 1. McGill, B. J., Enquist, B. J., Weiher, E. & Westoby, M. Rebuilding community ecology from functional traits. *Trends in Ecology & Evolution* 21, 178–185 (2006).
- 2. Violle, C. et al. Let the concept of trait be functional! Oikos 116, 882-892 (2007).
- Lavorel, S. & Garnier, E. Predicting changes in community composition and ecosystem functioning from plant traits: revisiting the Holy Grail. Functional Ecology 16, 545-556 (2002).
- 4. Zakharova, L., Meyer, K. & Seifan, M. Trait-based modelling in ecology: a review of two decades of research. *Ecological Modelling* 407, 108703 (2019).
- Violle, C., Reich, P. B., Pacala, S. W., Enquist, B. J. & Kattge, J. The emergence and promise of functional biogeography. Proceedings of the National Academy of Sciences 111, 13690–13696 (2014).
- González-Suárez, M., Zanchetta Ferreira, F. & Grilo, C. Spatial and species-level predictions of road mortality risk using trait data. Global Ecology and Biogeography 27, 1093–1105 (2018).
- 7. Groussin, M. *et al.* Unraveling the processes shaping mammalian gut microbiomes over evolutionary time. *Nature Communications* **8**, 1–12 (2017).
- 8. Santini, L. et al. The interface between macroecology and conservation: existing links and untapped opportunities. Frontiers in Biogeography 13 (2021).
- 9. Gross, N. et al. Functional trait diversity maximizes ecosystem multifunctionality. Nature Ecology & Evolution 1, 1-9 (2017).
- 10. Angert, A. L. et al. Do species' traits predict recent shifts at expanding range edges? Ecology Letters 14, 677–689 (2011).
- 11. Pacifici, M. et al. Species' traits influenced their response to recent climate change. Nature Climate Change 7, 205-208 (2017).
- 12. Potter, A. B. *et al.* Mechanisms of dietary resource partitioning in large-herbivore assemblages: A plant-trait-based approach. *Journal of Ecology* **110**, 817–832 (2022).
- 13. Simmons, N. B. & Cirranello, A. L. Bat Species of the World: A taxonomic and geographic database. Accessed on 11/31/2021 (2021).
- dos Santos, J. W. et al. Drivers of taxonomic bias in conservation research: a global analysis of terrestrial mammals. Animal Conservation 23, 679–688 (2020).
- 15. Alberdi, A. et al. DNA metabarcoding and spatial modelling link diet diversification with distribution homogeneity in European bats. *Nature Communications* 11, 1154 (2020).
- Bader, E. et al. Mobility explains the response of aerial insectivorous bats to anthropogenic habitat change in the Neotropics. Biological Conservation 186, 97–106 (2015).
- 17. Barbaro, L. et al. Biotic predictors complement models of bat and bird responses to climate and tree diversity in European forests. Proceedings of the Royal Society B 286, 20182193 (2019).
- Becker, D. J. et al. Ecological and evolutionary drivers of haemoplasma infection and bacterial genotype sharing in a Neotropical bat community. Molecular ecology 29, 1534–1549 (2020).
- Belmaker, J. & Jetz, W. Relative roles of ecological and energetic constraints, diversification rates and region history on global species richness gradients. Ecology Letters 18, 563–571 (2015).
- Blakey, R. V., Law, B. S., Kingsford, R. T. & Stoklosa, J. Terrestrial laser scanning reveals below-canopy bat trait relationships with forest structure. Remote Sensing of Environment 198, 40–51 (2017).
- Bogoni, J. A., Carvalho-Rocha, V., Ferraz, K. M. & Peres, C. A. Interacting elevational and latitudinal gradients determine bat diversity and distribution across the Neotropics. *Journal of Animal Ecology* 90, 2729–2743 (2021).
- Bowler, D. E. et al. A cross-taxon analysis of the impact of climate change on abundance trends in central Europe. Biological Conservation 187, 41–50 (2015).
- Burns, L. E. & Broders, H. G. Correlates of dispersal extent predict the degree of population genetic structuring in bats. Conservation genetics 15, 1371-1379 (2014).
- 24. Byamungu, R. M. *et al.* Abiotic and biotic drivers of functional diversity and functional composition of bird and bat assemblages along a tropical elevation gradient. *Diversity and Distributions* **27**, 2344–2356 (2021).
- Carrasco-Rueda, F. & Loiselle, B. A. Dimensions of phyllostomid bat diversity and assemblage composition in a tropical forestagricultural landscape. *Diversity* 12, 238 (2020).
- 26. Carstens, B. C., Morales, A. E., Field, K. & Pelletier, T. A. A global analysis of bats using automated comparative phylogeography uncovers a surprising impact of Pleistocene glaciation. *Journal of Biogeography* 45, 1795–1805 (2018).
- 27. Carvalho, R. D., Cianciaruso, M. V., Trindade-Filho, J., Sagnori, M. D. & Loyola, R. D. Drafting a blueprint for functional and phylogenetic diversity conservation in the Brazilian Cerrado. *Natureza & Conservação* 8, 171–176 (2010).
- 28. Carvalho, W. D., Lourenço, E. C., Costa, L. M., Bergallo, H. G. & Esbérard, C. E. L. Patterns and drivers determining phyllostomid bat diversity in land-bridge islands off the south-east coast of Brazil. *Biological Journal of the Linnean Society* 134, 604–619 (2021).
- 29. Carvalho, W. D. et al. Taxonomic, functional and phylogenetic bat diversity decrease from more to less complex natural habitats in the Amazon. *Oecologia* 197, 223–239 (2021).
- Charbonnier, Y. M. et al. Bat and bird diversity along independent gradients of latitude and tree composition in European forests. Oecologia 182, 529–537 (2016).
- 31. Cisneros, L. M. et al. Multiple dimensions of bat biodiversity along an extensive tropical elevational gradient. *Journal of Animal Ecology* 83, 1124–1136 (2014).
- 32. Cisneros, L. M., Fagan, M. E. & Willig, M. R. Effects of human-modified landscapes on taxonomic, functional and phylogenetic dimensions of bat biodiversity. *Diversity and Distributions* 21, 523–533 (2015).
- Cisneros, L. M., Fagan, M. E. & Willig, M. R. Environmental and spatial drivers of taxonomic, functional, and phylogenetic characteristics of bat communities in human-modified landscapes. *PeerJ* 4, e2551 (2016).
- Collen, B. et al. Investing in evolutionary history: implementing a phylogenetic approach for mammal conservation. Philosophical Transactions of the Royal Society B: Biological Sciences 366, 2611–2622 (2011).
- 35. Cooke, R. S., Eigenbrod, F. & Bates, A. E. Projected losses of global mammal and bird ecological strategies. *Nature Communications* 10, 2279 (2019).
- 36. Cox, D., Gardner, A. & Gaston, K. Diel niche variation in mammals associated with expanded trait space. *Nature Communications* 12. 1753 (2021).
- Carvalho, W. D., Martins, M. A., Esbérard, C. E. & Palmeirim, J. M. Traits that allow bats of tropical lowland origin to conquer mountains: bat assemblages along elevational gradients in the South American Atlantic Forest. *Journal of Biogeography* 46, 316–331 (2019).
- 38. Duchamp, J. E. & Swihart, R. K. Shifts in bat community structure related to evolved traits and features of human-altered landscapes. *Landscape Ecology* 23, 849–860 (2008).
- 39. Farneda, F. Z. et al. Predicting biodiversity loss in island and countryside ecosystems through the lens of taxonomic and functional biogeography. *Ecography* 43, 97–106 (2020).
- 40. Farneda, F. Z., Meyer, C. F. & Grelle, C. E. Effects of land-use change on functional and taxonomic diversity of Neotropical bats. Biotropica 52, 120–128 (2020).
- 41. Farneda, F. Z. et al. Trait-related responses to habitat fragmentation in Amazonian bats. *Journal of Applied Ecology* **52**, 1381–1391 (2015).

- Farneda, F. Z. et al. Functional recovery of Amazonian bat assemblages following secondary forest succession. Biological Conservation 218, 192–199 (2018).
- 43. Frank, H. K., Frishkoff, L. O., Mendenhall, C. D., Daily, G. C. & Hadly, E. A. Phylogeny, traits, and biodiversity of a Neotropical bat assemblage: close relatives show similar responses to local deforestation. *The American Naturalist* 190, 200–212 (2017).
- 44. Garcia-Herrera, L. V. et al. Functional traits of bats associated with the use of wetlands in Colombian tropical dry forests. Acta Chiropterologica 22, 283–294 (2020).
- 45. García-Morales, R. et al. Deforestation impacts on bat functional diversity in tropical landscapes. PLoS One 11, e0166765 (2016).
- González-Maya, J. F., Víquez-R, L. R., Árias-Alzate, A., Belant, J. L. & Ceballos, G. Spatial patterns of species richness and functional diversity in Costa Rican terrestrial mammals: implications for conservation. *Diversity and Distributions* 22, 43–56 (2016).
- 47. Grilo, C., Koroleva, E., Andrášik, R., Bíl, M. & González-Suárez, M. Roadkill risk and population vulnerability in European birds and mammals. Frontiers in Ecology and the Environment 18, 323–328 (2020).
- 48. Guy, C., Ratcliffe, J. M. & Mideo, N. The influence of bat ecology on viral diversity and reservoir status. *Ecology and Evolution* 10, 5748–5758 (2020).
- Guy, C., Thiagavel, J., Mideo, N. & Ratcliffe, J. M. Phylogeny matters: revisiting 'a comparison of bats and rodents as reservoirs of zoonotic viruses'. Royal Society Open Science 6, 181182 (2019).
- 50. Han, B. A. et al. Undiscovered bat hosts of filoviruses. PLoS neglected tropical diseases 10, e0004815 (2016).
- 51. Hanspach, J., Fischer, J., Ikin, K., Stott, J. & Law, B. S. Using trait-based filtering as a predictive framework for conservation: a case study of bats on farms in southeastern Australia. *Journal of Applied Ecology* 49, 842–850 (2012).
- Herrera, J. P., Duncan, N., Clare, E., Fenton, M. B. & Simmons, N. Disassembly of fragmented bat communities in Orange Walk District, Belize. Acta Chiropterologica 20, 147–159 (2018).
- 53. Holt, B. G. *et al.* Environmental variation is a major predictor of global trait turnover in mammals. *Journal of Biogeography* **45**, 225–237 (2018).
- 54. Jakobsson, S., Wood, H., Ekroos, J. & Lindborg, R. Contrasting multi-taxa functional diversity patterns along vegetation structure gradients of woody pastures. *Biodiversity and Conservation* 29, 3551–3572 (2020).
- 55. Jung, K. & Threlfall, C. G. Trait-dependent tolerance of bats to urbanization: a global meta-analysis. *Proceedings of the Royal Society B* 285, 20181222 (2018).
- 56. Kamilar, J. M. & Tecot, S. R. Connecting proximate mechanisms and evolutionary patterns: pituitary gland size and mammalian life history. *Journal of Evolutionary Biology* 28, 1997–2008 (2015).
- Kellner, K. F., Duchamp, J. E. & Swihart, R. K. Niche breadth and vertebrate sensitivity to habitat modification: signals from multiple taxa across replicated landscapes. *Biodiversity and Conservation* 28, 2647–2667 (2019).
- 58. Kosman, E., Scheiner, S. M. & Gregorius, H. R. Severe limitations of the FEve metric of functional evenness and some alternative metrics. *Ecology and Evolution* 11, 123–132 (2021).
- Laurindo, Rd. S. et al. Drivers of bat roles in Neotropical seed dispersal networks: abundance is more important than functional traits. Oecologia 193, 189–198 (2020).
- Lentini, P. E., Bird, T. J., Griffiths, S. R., Godinho, L. N. & Wintle, B. A. A global synthesis of survival estimates for microbats. Biology Letters 11, 20150371 (2015).
- 61. Luis, A. D. et al. A comparison of bats and rodents as reservoirs of zoonotic viruses: are bats special? Proceedings of the Royal Society B: Biological Sciences 280, 20122753 (2013).
- Magg, N., Ballenthien, E. & Braunisch, V. Faunal surrogates for forest species conservation: a systematic niche-based approach. *Ecological Indicators* 102, 65–75 (2019).
- 63. Mancini, M. C. S., de Souza Laurindo, R., Hintze, F., de Macêdo Mello, R. & Gregorin, R. Different bat guilds have distinct functional responses to elevation. *Acta Oecologica* **96**, 35–42 (2019).
- 64. Martínez-Ferreira, S. R. et al. Taxonomic and functional diversity and composition of bats in a regenerating neotropical dry Forest. Diversity 12, 332 (2020).
- 65. Mazel, F. et al. The geography of ecological niche evolution in mammals. Current Biology 27, 1369-1374 (2017).
- 66. Melo, A. S., Cianciaruso, M. V. & Almeida-Neto, M. tree NODF: nestedness to phylogenetic, functional and other tree-based diversity metrics. *Methods in Ecology and Evolution* 5, 563–572 (2014).
- 67. Moir, M., Richards, L. R., Rambau, R. V. & Cherry, M. I. Functional diversity and trait filtering of insectivorous bats relate to forest biogeography and fragmentation in South Africa. *Journal of Biogeography* 48, 1170–1182 (2021).
- Mollentze, N. & Streicker, D. G. Viral zoonotic risk is homogenous among taxonomic orders of mammalian and avian reservoir hosts. Proceedings of the National Academy of Sciences 117, 9423–9430 (2020).
- 69. Monadjem, A., Conenna, I., Taylor, P. J. & Schoeman, M. C. Species richness patterns and functional traits of the bat fauna of arid southern Africa. *Hystrix, the Italian Journal of Mammalogy* 29, 19–24 (2018).
- Núñez, S. F. et al. Echolocation and stratum preference: key trait correlates of vulnerability of insectivorous bats to tropical forest fragmentation. Frontiers in Ecology and Evolution 7, 373 (2019).
- 71. Olival, K. J. et al. Host and viral traits predict zoonotic spillover from mammals. Nature 546, 646-650 (2017).
- 72. Peñaranda, D. A. & Simonetti, J. A. Predicting and setting conservation priorities for Bolivian mammals based on biological correlates of the risk of decline. *Conservation Biology* 29, 834–843 (2015).
- 73. Penone, C. et al. Global mammal beta diversity shows parallel assemblage structure in similar but isolated environments. *Proceedings of the Royal Society B: Biological Sciences* **283**, 20161028 (2016).
- 74. Phelps, K., Jose, R., Labonite, M. & Kingston, T. Assemblage and species threshold responses to environmental and disturbance gradients shape bat diversity in disturbed cave landscapes. *Diversity* 10, 55 (2018).
- 75. Pineda, E., Moreno, C., Escobar, F. & Halffter, G. Frog, bat, and dung beetle diversity in the cloud forest and coffee agroecosystems of Veracruz, Mexico. Conservation Biology 19, 400–410 (2005).
- Presley, S. J. et al. Phylogenetic and functional underdispersion in Neotropical phyllostomid bat communities. Biotropica 50, 135–145 (2018).
- Ramírez-Mejía, A. F., Urbina-Cardona, J. N. & Sánchez, F. Functional diversity of phyllostomid bats in an urban-rural landscape: A scale-dependent analysis. *Biotropica* 52, 1168–1182 (2020).
- 78. Rossoni, D. M., Costa, B. M., Giannini, N. P. & Marroig, G. A multiple peak adaptive landscape based on feeding strategies and roosting ecology shaped the evolution of cranial covariance structure and morphological differentiation in phyllostomid bats. *Evolution* 73, 961–981 (2019).
- Scheiner, S. M., Kosman, E., Presley, S. J. & Willig, M. R. Decomposing functional diversity. Methods in Ecology and Evolution 8, 809–820 (2017).
- 80. Stevens, R. D. & Grimshaw, J. R. Relative contributions of ecological drift and selection on bat community structure in interior Atlantic Forest of Paraguay. *Oecologia* 193, 645–654 (2020).
- 81. Stobo-Wilson, A. M. et al. Sharing meals: Predation on Australian mammals by the introduced European red fox compounds and complements predation by feral cats. *Biological Conservation* 261, 109284 (2021).
- 82. Thaxter, C. B. et al. Bird and bat species' global vulnerability to collision mortality at wind farms revealed through a trait-based assessment. Proceedings of the Royal Society B: Biological Sciences 284, 20170829 (2017).

- 83. Threlfall, C., Law, B., Penman, T. & Banks, P. B. Ecological processes in urban landscapes: mechanisms influencing the distribution and activity of insectivorous bats. *Ecography* 34, 814–826 (2011).
- 84. Turcios-Casco, M. A. *et al.* Ecological gradients explain variation of phyllostomid bat (Chiroptera: Phyllostomidae) diversity in Honduras. *Mammalian Biology* **101**, 949–961 (2021).
- 85. Turmelle, A. S. & Olival, K. J. Correlates of viral richness in bats (order Chiroptera). EcoHealth 6, 522-539 (2009).
- 86. Walsh, M. G., Mor, S. M., Maity, H. & Hossain, S. A preliminary ecological profile of Kyasanur Forest disease virus hosts among the mammalian wildlife of the Western Ghats, India. *Ticks and tick-borne diseases* 11, 101419 (2020).
- 87. Wells, K., Morand, S., Wardeh, M. & Baylis, M. Distinct spread of DNA and RNA viruses among mammals amid prominent role of domestic species. *Global Ecology and Biogeography* 29, 470–481 (2020).
- 88. Willoughby, A. R., Phelps, K. L., Consortium, P. & Olival, K. J. A comparative analysis of viral richness and viral sharing in caveroosting bats. *Diversity* 9, 35 (2017).
- 89. Wordley, C. F., Sankaran, M., Mudappa, D. & Altringham, J. D. Bats in the Ghats: Agricultural intensification reduces functional diversity and increases trait filtering in a biodiversity hotspot in India. *Biological Conservation* 210, 48–55 (2017).
- 90. Worsley-Tonks, K. E. et al. Using host traits to predict reservoir host species of rabies virus. PLoS neglected tropical diseases 14, e0008940 (2020).
- Zamora-Gutierrez, V., Rivera-Villanueva, A. N. & Martinez Balvanera, S. Castro-Castro, A. & Aguirre-Gutiérrez, J. Vulnerability
 of bat-plant pollination interactions due to environmental change. Global Change Biology 27, 3367–3382 (2021).
- Conenna, I. et al. Global patterns of functional trait variation along aridity gradients in bats. Global Ecology and Biogeography 30, 1014–1029 (2021).
- 93. Blakey, R. V. et al. Bats in a changing landscape: Linking occupancy and traits of a diverse montane bat community to fire regime. *Ecology and Evolution* **9**, 5324–5337 (2019).
- Thurman, L. L. et al. Persist in place or shift in space? Evaluating the adaptive capacity of species to climate change. Frontiers in Ecology and the Environment 18, 520–528 (2020).
- 95. Barlow, K. et al. Citizen science reveals trends in bat populations: the National Bat Monitoring Programme in Great Britain. Biological Conservation 182, 14–26 (2015).
- 96. Kerbiriou, C. et al. Vigie-Chiro: 9 ans de suivi des tendances des espèces communes. Symbioses, 1-4 (2015).
- 97. Van der Meij, T. *et al.* Return of the bats? A prototype indicator of trends in European bat populations in underground hibernacula. *Mammalian Biology* **80**, 170–177 (2015).
- 98. Russo, D. Chiroptera. (Springer Cham, 2023).
- de Magalhaes, J. P. & Costa, J. A database of vertebrate longevity records and their relation to other life-history traits. Journal of evolutionary biology 22, 1770–1774 (2009).
- 100. IUCN. The IUCN Red List of Threatened Species. Version 2020-1. (2020).
- 101. Chen, L., Liu, B., Yang, J. & Jin, Q. DBatVir: the database of bat-associated viruses. Database 2014 (2014).
- 102. Bas, Y., Bas, D. & Julien, J.-F. Tadarida: A toolbox for animal detection on acoustic recordings. *Journal of Open Research Software* 5, 6 (2017).
- 103. Brooks, M. E. et al. glmmTMB balances speed and flexibility among packages for zero-inflated generalized linear mixed modeling. *The R journal* **9**, 378–400 (2017).
- 104. Komsta, L. & Novomestky, F. Moments, cumulants, skewness, kurtosis and related tests. R package version 14 (2015).
- 105. Froidevaux, J.S.P. et al. figshare, https://doi.org/10.6084/m9.figshare.21777161.v2 (2023).
- 106. Schneider, F. D. et al. Towards an ecological trait-data standard. Methods in Ecology and Evolution 10, 2006-2019 (2019).
- 107. Blatteis, C. et al. Glossary of terms for thermal physiology. Japanese Journal of Physiology 51, 245-280 (2001).
- 108. Kohli, B. A. & Jarzyna, M. A. Pitfalls of ignoring trait resolution when drawing conclusions about ecological processes. Global Ecology and Biogeography 30, 1139–1152 (2021).
- 109. R: a language and environment for statistical computing (R Foundation for Statistical Computing, Vienna, Austria, 2021).
- 110. Cazalis, V. et al. Bridging the research-implementation gap in IUCN Red List assessments. Trends in Ecology & Evolution 37, 359–370 (2022).
- 111. Davidson, A. D., Hamilton, M. J., Boyer, A. G., Brown, J. H. & Ceballos, G. Multiple ecological pathways to extinction in mammals. *Proceedings of the National Academy of Sciences* 106, 10702–10705 (2009).
- 112. Mouillot, D., Graham, N. A., Villéger, S., Mason, N. W. & Bellwood, D. R. A functional approach reveals community responses to disturbances. *Trends in Ecology & Evolution* 28, 167–177 (2013).
- 113. Ricotta, C. & Moretti, M. CWM and Rao's quadratic diversity: a unified framework for functional ecology. *Oecologia* 167, 181–188 (2011).
- 114. Pavoine, S. & Ricotta, C. On the relationships between rarity, uniqueness, distinctiveness, originality and functional/phylogenetic diversity. *Biological Conservation* 263, 109356 (2021).
- 115. Mouillot, D. et al. The dimensionality and structure of species trait spaces. Ecology Letters (2021).
- 116. Laforge, A. et al. Road density and forest fragmentation shape bat communities in temperate mosaic landscapes. Landscape and Urban Planning 221, 104353 (2022).
- 117. Maas, B. et al. Bird and bat predation services in tropical forests and agroforestry landscapes. Biological Reviews 91, 1081–1101 (2016).
- 118. Kunz, T. H., Braun de Torrez, E., Bauer, D., Lobova, T. & Fleming, T. H. Ecosystem services provided by bats. *Annals of the New York Academy of Sciences* 1223, 1–38 (2011).
- 119. Charbonnier, Y. et al. Pest control services provided by bats in vineyard landscapes. Agriculture, Ecosystems & Environment 306, 107207 (2021).
- 120. Puig-Montserrat, X. et al. Pest control service provided by bats in Mediterranean rice paddies: linking agroecosystems structure to ecological functions. Mammalian Biology 80, 237–245 (2015).
- 121. Carter, A. J., Feeney, W. E., Marshall, H. H., Cowlishaw, G. & Heinsohn, R. Animal personality: what are behavioural ecologists measuring? *Biological Reviews* 88, 465–475 (2013).
- 122. Toscano, B. J., Gownaris, N. J., Heerhartz, S. M. & Monaco, C. J. Personality, foraging behavior and specialization: integrating behavioral and food web ecology at the individual level. *Oecologia* 182, 55–69 (2016).
- 123. Laforge, A. et al. Landscape composition and life-history traits influence bat movement and space use: Analysis of 30 years of published telemetry data. Global Ecology and Biogeography 30, 2442–2454 (2021).
- 124. Kerches-Rogeri, P., Niebuhr, B. B., Muylaert, R. L. & Mello, M. A. R. Individual specialization in the use of space by frugivorous bats. *Journal of Animal Ecology* 89, 2584–2595 (2020).
- 125. Fontana, S., Petchey, O. L. & Pomati, F. Individual-level trait diversity concepts and indices to comprehensively describe community change in multidimensional trait space. *Functional Ecology* 30, 808–818 (2016).
- 126. Fontana, S., Thomas, M. K., Moldoveanu, M., Spaak, P. & Pomati, F. Individual-level trait diversity predicts phytoplankton community properties better than species richness or evenness. *The ISME journal* 12, 356–366 (2018).
- 127. Palacio, F. X., Fernández, G. J. & Ordano, M. Does accounting for within-individual trait variation matter for measuring functional diversity? *Ecological Indicators* **102**, 43–50 (2019).
- 128. Gallagher, R. V. et al. Open Science principles for accelerating trait-based science across the Tree of Life. Nature Ecology & Evolution 4, 294–303 (2020).

Acknowledgements

This article is based on work from COST Action CA18107 'Climate change and bats: from science to conservation – ClimBats' (https://climbats.eu/), supported by COST (European Cooperation in Science and Technology). We deeply thank the Vigie-Chiro volunteers for data collection, and the CC-IN2P3 and PCIA-MNHN for providing computing and storage facilities to process and archive in the long-term all the acoustic recordings of Vigie-Chiro, and Didier Bas for his help in this process. We thank the Bat Conservation Trust National Bat Monitoring Programme (NBMP) for providing data, and especially Phillip Briggs for collating the data. We thank the Groupe Mammalogique Breton, Office National des Forêts, Groupe Chiroptères Corse, Coordination mammalogique du Nord de la France, Chauve-Souris Auvergne, Ligue pour la Protection des Oiseaux - Rhône-Alpes, Groupe Chiroptères Poitou-Charente, Groupe d'Étude et de Protection des Mammifères d'Alsace, Labex ECOFECT (Université de Lyon), Groupe Chiroptères de Provence, Commission de Protection des Eaux, du Patrimoine, de l'Environnement, du Sous-sol et des Chiroptères de Lorraine, Commission de Protection des Eaux, du Patrimoine, de l'Environnement, du Sous-sol et des Chiroptères de Franche-Comté, Benjamin Allegrini, Gildas Monnier, Raphael Colombo, Arnaud Le Houédec, James Jean-Baptiste, Rémy Grignon, Marie-Jo Dubourg-Savage, and all bat workers who have participated in the CACCHI programs. We thank Laurent Dacheux from the Institut Pasteur for the discussion around the dataset.

Author contributions

J.S.P.F. and N.T. contributed equally to the construction of the EuroBaTrait 1.0 dataset and the manuscript. J.S.P.F., N.T., L.S. and O.R. conceived the idea. J.S.P.F., O.R. and N.T. coordinated the collection of traits and J.S.P.F. and N.T. compiled most of the trait data. J.S.P.F. conducted the literature review and structured the EuroBaTrait dataset. J.S.P.F. led the writing of the manuscript with the support of L.B., A.B.L., C.K., I.L.V., M.P., L.S., C.S. and O.R. J.D. created the Shiny App. D.R. secured the funding and coordinated the COST Action. All authors provided and/or calculated trait data and provided comments to the manuscript and/or to the dataset.

Funding

We would like to acknowledge funding from the EU Framework Horizon 2020 through the COST Action CA18107 'Climate change and bats: from science to conservation – ClimBats' (https://climbats.eu/). Jeremy Froidevaux was funded by the Région Bretagne (SAD grant number 19041) and the Leverhulme Trust (grant number: ECF-2020-571). Nia Toshkova was funded by the Bulgarian National Science Fund (CP-06-COST/15 from 16.12.2020) and a PhD Fellowship from Karoll Knowledge Foundation. Orly Razgour was supported through a Natural Environment Research Council Independent Research Fellowship (NE/M018660/1).

Competing interests

The authors declare no competing interests.

Additional information

Supplementary information The online version contains supplementary material available at https://doi.org/10.1038/s41597-023-02157-4.

Correspondence and requests for materials should be addressed to J.S.P.F., D.R. or O.R.

Reprints and permissions information is available at www.nature.com/reprints.

Publisher's note Springer Nature remains neutral with regard to jurisdictional claims in published maps and institutional affiliations.

Open Access This article is licensed under a Creative Commons Attribution 4.0 International License, which permits use, sharing, adaptation, distribution and reproduction in any medium or format, as long as you give appropriate credit to the original author(s) and the source, provide a link to the Creative Commons license, and indicate if changes were made. The images or other third party material in this article are included in the article's Creative Commons license, unless indicated otherwise in a credit line to the material. If material is not included in the article's Creative Commons license and your intended use is not permitted by statutory regulation or exceeds the permitted use, you will need to obtain permission directly from the copyright holder. To view a copy of this license, visit https://creativecommons.org/licenses/by/4.0/.

© The Author(s) 2023

Jérémy S. P. Froidevaux 1,2,3,43 , Nia Toshkova 4,5,43, Luc Barbaro 2,6, Ana Benítez-López 7,8, Christian Kerbiriou², Isabelle Le Viol², Michela Pacifici³, Luca Santini³, Clare Stawski¹0,11, Danilo Russo 1,2 , Jasja Dekker¹3, Antton Alberdi 1,4, Francisco Amorim 15,16, Leonardo Ancillotto¹2, Kévin Barré², Yves Bas²,17, Lisette Cantú-Salazar 1,8, Dina K. N. Dechmann¹9,20, Tiphaine Devaux², Katrine Eldegard²1, Sasan Fereidouni²², Joanna Furmankiewicz²3, Daniela Hamidovic 2,4,25, Davina L. Hill 2,6, Carlos Ibáñez 2,7, Jean-François Julien², Javier Juste², Peter Kaňuch²9, Carmi Korine³0, Alexis Laforge², Gaëlle Legras², Camille Leroux 2,31, Grzegorz Lesiński³², Léa Mariton 2,33, Julie Marmet²,

Vanessa A. Mata^{15,16}, Clare M. Mifsud³⁴, Victoria Nistreanu ³⁵, Roberto Novella-Fernandez³⁶, Hugo Rebelo^{15,16,37}, Niamh Roche³⁸, Charlotte Roemer^{2,17}, Ireneusz Ruczyński³⁹, Rune Sørås¹⁰, Marcel Uhrin⁴⁰, Adriana Vella³⁴, Christian C. Voigt⁴¹ & Orly Razgour⁴² ⊠

¹University of Stirling, Biological and Environmental Sciences, Faculty of Natural Sciences, FK9 4LJ, Stirling, UK. ²Centre d'Ecologie et des Sciences de la Conservation (CESCO, UMR 7204), CNRS, MNHN, Sorbonne-Université, 29900 Concarneau, 75005, Paris, France. ³School of Biological Sciences, University of Bristol, Life Sciences Building, BS8 1TQ, Bristol, UK. Institute of Biodiversity and Ecosystem Research, Bulgarian Academy of Sciences, 1 Tsar Osvoboditel Blvd., 1000, Sofia, Bulgaria. ⁵National Museum of Natural History at the Bulgarian Academy of Sciences, Sofia, Bulgaria. ⁶DYNAFOR, INRAE-INPT, University of Toulouse, Castanet-Tolosan, France. ⁷Integrative Ecology Group, Estación Biológica de Doñana (EBD-CSIC), Sevilla, Spain. ⁸Department of Zoology, University of Granada, Granada, Spain. 9Department of Biology and Biotechnologies "Charles Darwin", Sapienza University of Rome, Rome, Italy. ¹⁰Department of Biology, Norwegian University of Science and Technology, Trondheim, NO-7491, Norway: 11 School of Science, Technology and Engineering, University of the Sunshine Coast, Maroochydore DC, Queensland, 4558, Australia. 12 Laboratory of Animal Ecology and Evolution (AnEcoEvo), Dipartimento di Agraria, Università degli Studi di Napoli Federico II, via Università, 100, 80055, Portici (Napoli), Italy. ¹³ Jasja Dekker Dierecologie BV, Arnhem, the Netherlands. ¹⁴Center for Evolutionary Hologenomics, Globe Institute, University of Copenhagen, Copenhagen, Denmark. 15 CIBIO, Centro de Investigação em Biodiversidade e Recursos Genéticos, InBIO Laboratório Associado, Campus de Vairão, Universidade do Porto, 4485-661, Vairão, Portugal. 16BIOPOLIS Program in Genomics, Biodiversity and Land Planning, CIBIO, Campus de Vairão, 4485-661, Vairão, Portugal. ¹⁷CEFE, Univ. Montpellier, CNRS, EPHE, IRD, Montpellier, France. 18 Luxembourg Institute of Science and Technology, Environmental Research and Innovation, 41 rue du Brill, L-4422, Belvaux, Luxemburg. ¹⁹Max Planck Institute of Animal Behavior, Department of Migration, Am Obstberg 1, 78315, Radolfzell, Germany. ²⁰University of Konstanz, Department of Biology, Universitätsstr. 10, 78464, Konstanz, Germany. ²¹Faculty of Environmental Sciences and Natural Resource Management, Norwegian University of Life Sciences, P.O. Box 5003, NO-1432, Ås, Norway. ²²Research Institute of Wildlife Ecology, University of Veterinary Medicine Vienna, Vienna, Austria. ²³Department of Behavioural Ecology, Faculty of Biological Sciences, University of Wroclaw, Sienkiewicza 21, 50-335, Wroclaw, Poland. ²⁴Ministry of Economy and Sustainable Development, Institute for Environment and Nature, Radnička cesta 80, HR-10000, Zagreb, Croatia. ²⁵Croatian Biospeleological Society, Rooseveltov trg 6, HR-10000, Zagreb, Croatia. ²⁶School of Biodiversity, One Health and Veterinary Medicine, College of Medical, Veterinary and Life Sciences, University of Glasgow, Glasgow, G12 8QQ, UK. ²⁷Department Evolutionary Ecology, Estación Biológica de Doñana (EBD-CSIC), Sevilla, Spain. ²⁸CIBER de Epidemiología y Salud Pública, CIBERESP, 28220, Madrid, Spain. ²⁹Institute of Forest Ecology, Slovak Academy of Sciences, Zvolen, Slovakia. 30Mitrani Department of Desert Ecology, Jacob Blaustein Institutes for Desert Research, Ben-Gurion University of the Negev, 8499000, Midreshet Ben-Gurion, Israel. 31 Auddicé Biodiversité – ZAC du Chevalement, 5 rue des Molettes, 59286, Roost-Warendin, France. 32 Institute of Animal Science, Warsaw University of Life Sciences (SGGW), Ciszewskiego 8, 02-787, Warsaw, Poland. 33 Institut de Minéralogie, de Physique des Matériaux et de Cosmochimie (IMPMC), Sorbonne Université, CNRS, MNHN, IRD, 61 Rue Buffon, 75005, Paris, France. ³⁴Conservation Biology Research Group, Biology Department, University of Malta, MSD2080, Msida, Malta. 35Institute of Zoology, Chişinău, Republic of Moldova. 36Technical University of Munich, Terrestrial Ecology Research Group, Department for Life Science Systems, School of Life Sciences, Freising, Germany. ³⁷ESS, Polytechnic Institute of Setúbal, Campus do IPS - Estefanilha, 2910-761, Setúbal, Portugal. ³⁸Bat Conservation Ireland, Carmichael House, 4-7, North Brunswick Street, Dublin, D07 RHA8, Ireland. 39 Mammal Research Institute Polish Academy of Sciences, Stoczek 1, 17-230, Białowieża, Poland. ⁴⁰Institute of Biology and Ecology, Faculty of Science, P. J, Šafárik University in Košice, Košice, Slovakia. 41 Department Evolutionary Ecology, Leibniz Institute for Zoo and Wildlife Research, Alfred-Kowalke-Str. 17, 10315, Berlin, Germany. ⁴²Biosciences, University of Exeter, Streatham Campus, Hatherly Laboratories, Prince of Wales Road, Exeter, EX4 4PS, UK. ⁴³These authors contributed equally: Jérémy Froidevaux, Nia Toshkova. E-mail: jeremy.froidevaux@stir.ac.uk; danrusso@unina.it; o.razgour@exeter.ac.uk