

www.bjcancer.com

# Influences on pre-hospital delay in the diagnosis of colorectal cancer: a systematic review

# E Mitchell\*,1, S Macdonald2, NC Campbell3, D Weller4 and U Macleod2

<sup>1</sup>School of Health and Social Care, Glasgow Caledonian University, Cowcaddens Road, Glasgow G4 0BA, UK; <sup>2</sup>Division of Community Based Sciences, General Practice and Primary Care, University of Glasgow, I Horselethill Road, Glasgow G12 9LX, UK; <sup>3</sup>General Practice and Primary Care, University of Aberdeen, Foresterhill Health Centre, Westburn Road, Aberdeen AB25 2AY, UK; <sup>4</sup>Community Health Sciences (General Practice), University of Edinburgh, 20 West Richmond Street, Edinburgh EH8 9DX, UK

Colorectal cancer is a major global health problem, with survival varying according to stage at diagnosis. Delayed diagnosis can result from patient, practitioner or hospital delay. This paper reports the results of a review of the factors influencing pre-hospital delay – the time between a patient first noticing a cancer symptom and presenting to primary care or between first presentation and referral to secondary care. A systematic methodology was applied, including extensive searches of the literature published from 1970 to 2003, systematic data extraction, quality assessment and narrative data synthesis. Fifty-four studies were included. Patients' non-recognition of symptom seriousness increased delay, as did symptom denial. Patient delay was greater for rectal than colon cancers and the presence of more serious symptoms, such as pain, reduced delay. There appears to be no relationship between delay and patients' age, sex or socioeconomic status. Initial misdiagnosis, inadequate examination and inaccurate investigations increased practitioner delay. Use of referral guidelines may reduce delay, although evidence is currently limited. No intervention studies were identified. If delayed diagnosis is to be reduced, there must be increased recognition of the significance of symptoms among patients, and development and evaluation of interventions that are designed to ensure appropriate diagnosis and examination by practitioners. *British Journal of Cancer* (2008) **98,** 60–70. doi:10.1038/sj.bjc.6604096 www.bjcancer.com

Published online 4 December 2007

© 2008 Cancer Research UK

Keywords: colorectal; delay; diagnosis; systematic review

Colorectal cancer is a major global health problem and the fourth most common cause of cancer death worldwide (Parkin et al, 2001). It is also a cancer the incidence of which continues to grow, particularly in developed countries (Parkin et al, 1999). Survival varies according to stage at diagnosis with 5-year survival falling from almost 90% for early cancers (Dukes A) to 15% for advanced tumours, when only palliative resection is possible (McArdle and Hole, 2002). In the majority of cases, primary care is the first point of contact for patients with lower gastrointestinal cancer symptoms, and colorectal cancer is not always an immediate diagnosis. Associated symptoms, including rectal bleeding and altered bowel habit, are common in primary care practice and as such, general practitioners (GPs) are required to differentiate between patients whose symptoms may be due to cancer and the much larger number of patients whose symptoms are attributable to benign, self-limiting illness.

The complexity surrounding identification of those patients requiring further investigation has led to the production of guidelines in many countries, all with the aim of encouraging earlier diagnosis (Benson *et al*, 2000; Department of Health, 2000; National Institute for Health and Clinical Excellence, 2005; Australian Cancer Network, 2006). In addition, patients too must

\*Correspondence: Dr E Mitchell; E-mail: liz.mitchell2@googlemail.com
Received 19 July 2007; revised 18 October 2007; accepted 22 October

2007; published online 4 December 2007

determine whether a symptom warrants presentation to the health service or requires adoption of a 'wait and see approach'. As such, delayed diagnosis of colorectal cancer can occur as a result of patient delay (the time between first noticing a symptom and first consulting a doctor), practitioner delay (between first consultation and referral) or hospital delay (between referral and diagnosis) (Nichols *et al*, 1981) and greater knowledge of the factors contributing to these phases is required if survival is to be increased. We conducted a systematic review of the factors that influence pre-hospital delay, that is, up to the point of referral.

## MATERIALS AND METHODS

A worldwide review of the literature from 1970 to 2003 was conducted to identify the reasons for delay by patients in presentation with cancer symptoms and by practitioners in cancer detection and referral. Studies were identified from electronic databases (Medline, EMBASE, CINAHL, PsycINFO, Science Citation Index, Social Science Citation Index, International Bibliography of the Social Sciences, Proceedings First and Web of Science Proceedings), Cochrane Collaboration review groups, bibliographies, books, citations in identified articles and authors active in the field. Studies were selected if they focused on adult cancer and (1) the participants were individuals or groups of patients or primary care practitioners and (2) they evaluated factors associated with the interval between a patient first noticing

a cancer symptom and presenting to primary care, or described an intervention designed to reduce that interval or (3) they evaluated factors associated with the time interval between the patient first presenting to primary care and being referred to secondary care, or described an intervention designed to reduce that interval. To identify factors associated with help-seeking and referral behaviour, studies that determined patient attitudes towards cancer awareness and presentation were also included, as were those which determined provider attitudes or behaviour towards cancer referral. Studies evaluating delay from presentation to treatment there are not are larged and present the reserved to appear to the reduced t

were not excluded until they were reviewed to ensure that they did not differentiate between stages in the delay cycle. Studies assessing the outcome of delay in terms of diagnosis, treatment or patient outcomes were excluded, as were those considering only the cost of interventions, validity of referral decisions or differences in referral periods.

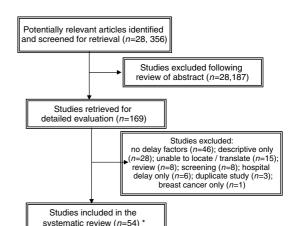
Following the initial search, all references were independently assessed, and if subsequently eligible for inclusion, rated by two reviewers (SM, UM). Where differences of opinion occurred, papers were validated by a third reviewer (EM) and findings discussed until a consensus was reached. Previously developed scoring systems were extended and applied to assess the methodological adequacy of studies (Mitchell and Sullivan, 2001). Many used methodologies that did not lend themselves to such techniques; therefore, each included study was also assessed on the strength of the evidence it presented. We determined three grades of evidence: strong, moderate and insufficient.

Studies providing strong evidence were those with an adequate sample size, rigorous methods to ascertain data (i.e. not open to selection bias) and reporting statistically significant differences in relation to the delay-related factors identified (or using appropriate analytic techniques if qualitative). Studies providing moderate evidence had an adequate sample size, reported significant differences but used less rigorous methods to ascertain data or had an adequate sample size, used rigorous methods to ascertain data but used comparative analysis or reported only relevant descriptive statistics, without statistical testing of differences. Studies providing insufficient evidence had unclear or inappropriate methods to ascertain data and insufficient analysis. Where a study inferred results, the strength of its evidence was downgraded. The full methods used in this review have been described in detail elsewhere (Macdonald et al, 2006). Narrative synthesis of findings was undertaken to identify key concepts and themes that were shared across individual studies.

#### **RESULTS**

The search strategy identified 28 356 articles of which only 169 (0.6%) met the inclusion criteria and were subject to detailed review (Figure 1). Fifty-four papers were included in the final analysis. Cohen's kappa was used to determine inter-rater reliability, that is, the level of concurrence between the two independent reviewers in relation to whether identified studies were considered eligible for detailed evaluation. Kappa co-efficient for agreement beyond chance was 0.52.

More than half of the included studies (n=31) were carried out in Western Europe, over half of these in the UK. None employed a controlled trial methodology, with most involving review of medical records or structured interviews with patients. More than one-third investigated both patient and practitioner delay (n=20), almost half studied patient factors only (n=25) and the remainder studied practitioner factors only. Studies most commonly evaluated any colorectal cancer, with smaller numbers dealing specifically with cancer of the rectum (11%), colon (9%) or anus (4%). Twenty-six papers were assessed as providing strong evidence, 19 provided moderate evidence and 9 provided insufficient evidence.



\* n=54 (12 papers related to more than one cancer group)

**Figure I** Flow of studies into the review.

Studies were comparatively small in size, involving between 17 and 2525 participants (mean 420; median 228). The period under study ranged from 3 months to 53 years. Although more than half of the studies considered practitioner-related delay factors, only five included primary care practitioners as subjects. In almost three-quarters of studies, participants were identified from secondary care (n=38), and were either in-patients (39%), outpatient attendees (16%), a combination of the two (5%) or identified from hospital records (37%). Other sources used were cancer registries, census or other household directories and patient groups. Only 6 of the 54 studies recruited patients from primary care

### Delay intervals

Thirty-eight studies reported length of delay, either from patient recognition of symptoms to presentation (n=36) or from presentation to practitioner referral (n=24). This was reported in a non-standardised way, and less than half reported intervals in medians, despite delay times having typically skewed distributions. The most frequently used methods of deriving delay intervals were by structured patient interview or data abstraction from hospital records. Only five studies used primary care records (9%). Median patient delay ranged from 7 days to 5 months (Worden and Weisman, 1975; Turunen and Peltokallio, 1982; MacArthur and Smith, 1984; Funch, 1985; Robinson et al, 1986; Ratcliffe et al, 1989; Dent et al, 1990; Curless et al, 1994; Arbman et al, 1996; Porta et al, 1996; Mulcahy and O'Donoghue, 1997; Majumdar et al, 1999; Mariscal et al, 2001) and practitioner delay from 0 to 15 months (Turunen and Peltokallio, 1982; MacArthur and Smith, 1984; Funch, 1985; Ratcliffe et al, 1989; Mansson, 1990; Jones and Dudgeon, 1992; Curless et al, 1994; Arbman et al, 1996; Harris and Simson, 1998; Majumdar et al, 1999; Mariscal et al, 2001).

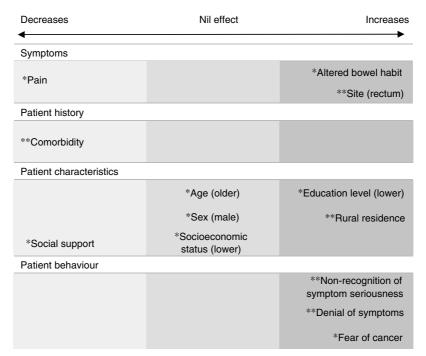
## Factors influencing patient delay

Forty-four papers considered factors that influenced patient delay. Most (n=41) identified factors that increased delay, whereas almost two-thirds (n=27) identified factors that decreased delay (Figure 2).

## Patient behaviour

The influence of symptom awareness, and more particularly patients' interpretation of symptoms, was a common theme across studies. Non-recognition of the seriousness of symptoms (Worden





Factor included only if supported by studies providing strong or moderate levels of evidence \*Found in  $\geqslant$  50% of studies considering factor; \*\*found in  $\geqslant$  75% of studies considering factor

Figure 2 Main factors associated with patient delay and direction of influence.

and Weisman, 1975; Holliday and Hardcastle, 1979; Rubin et al, 1980; Anon, 1982; Marshall and Funch, 1986; Mor et al, 1990; Prohaska et al, 1990; Byles et al, 1992; Curless et al, 1994; Porta et al, 1996; Roncoroni et al, 1999; Sladden et al, 1999; Young et al, 2000; de Nooijer et al, 2001; Cockburn et al, 2003), or lack of knowledge, either about the disease itself or about the availability of screening was a major contributor to increased delay (Anon, 1982, 1986; Camilleri-Brennan and Steele, 1999; Pullyblank et al, 2002; McCaffery et al, 2003). Patients who presented late tended to either deny their symptoms entirely, or redefine these in relation to benign disease (Worden and Weisman, 1975; Bain et al, 2002; Langenbach et al, 2003). Perhaps unsurprisingly, increased delay was also found for patients who were less worried about their symptoms (Dent et al, 1990) or who self-diagnosed or selfmedicated before presenting to primary care (Funch, 1985; Dent et al, 1990; Tanum et al, 1991; Byles et al, 1992; Sladden et al, 1999; Cockburn et al, 2003) (Table 1).

The anxiety associated with recognising a potential cancer symptom was also a key factor in the decision to present. Fear that symptoms were indicative of cancer (Prohaska *et al*, 1990; Byles *et al*, 1992; de Nooijer *et al*, 2001), fear of investigations related to diagnosis of cancer (Langenbach *et al*, 2003) and fear of powerlessness (Worden and Weisman, 1975; McCaffery *et al*, 2003) made patients consult less quickly, although, for some, fear that a symptom might be a sign of cancer brought about more rapid presentation (Hackett *et al*, 1973; Dent *et al*, 1990; Sladden *et al*, 1999; de Nooijer *et al*, 2001).

### Presenting symptom and patient history

For the most part, patients who suffered from more serious symptoms such as obstruction or abdominal pain delayed less (Devlin *et al*, 1973; MacAdam, 1979; Rubin *et al*, 1980; MacArthur and Smith, 1984; Prohaska *et al*, 1990; Mulcahy and O'Donoghue, 1997; Majumdar *et al*, 1999; Young *et al*, 2000; Mariscal *et al*, 2001), whereas those experiencing either nonspecific symptoms or

more common symptoms, such as bleeding or altered bowel habit, delayed longer (Devlin et al, 1973; Galloway et al, 1984; Mor et al, 1990; Curless et al, 1994). There were, however, some patients for whom pain resulted in increased delay (Hackett et al, 1973; Nilsson et al, 1982; MacArthur and Smith, 1984; Prohaska et al, 1990). Those who recognised the symptom or who had previous experience of a symptom or of cancer itself tended to delay less (MacDonald and Freeling, 1986; Samet et al, 1988; Dent et al, 1990; Porta et al, 1996; Sladden et al, 1999). This was also the case for those with comorbidity (Ratcliffe et al, 1989; Mor et al, 1990; Porta et al, 1996; Mariscal et al, 2001) and those experiencing multiple symptoms (Mariscal et al, 2001).

A number of studies considered the relationship between presentation behaviour and cancer site. These demonstrated that those with cancer of the rectum were more likely to have delayed than patients with colon cancer (Hackett *et al*, 1973; Ratcliffe *et al*, 1989; Arbman *et al*, 1996; Mulcahy and O'Donoghue, 1997; Harris and Simson, 1998). In addition, there was some evidence to suggest that patients with colon cancer may delay less than patients with other cancers such as melanoma (de Nooijer *et al*, 2001).

## Patient characteristics

Social networks and support were identified as being a potentially important factor in reducing delay, when patients either sought advice from or made decisions based on the experience of others (Holliday and Hardcastle, 1979; MacAdam, 1979; MacArthur and Smith, 1984; Samet et al, 1988; Camilleri-Brennan and Steele, 1999; Roncoroni et al, 1999; Sladden et al, 1999). By and large, patient age (Worden and Weisman, 1975; MacAdam, 1979; McDermott et al, 1981; Turunen and Peltokallio, 1982; Pitluk and Poticha, 1983; Galloway et al, 1984; MacArthur and Smith, 1984; Marshall and Funch, 1986; Robinson et al, 1986; Samet et al, 1988; Dent et al, 1990; Mor et al, 1990; Prohaska et al, 1990; Marble et al, 1992; Kemppainen et al, 1993; Curless et al, 1994; Arbman et al, 1996; Porta et al, 1996; Mulcahy and O'Donoghue, 1997; Majumdar et al,

 Table I
 Patient associated delay factors

Author(s)	Location	Study type	Participants	Cancer site	Factors which increase delay	Factors which decrease delay	No impact on delay	Evidence
Devlin et al (1973)	England	Retrospective observational	310 patients (aged 30–95, 53% men, 47% women)	Rectum	Symptom type – altered bowel habit, bleeding	Symptom type – abdominal or ano- rectal pain	-	Moderate
Hackett et al (1973)	Massachusetts, USA	Prospective observational	563 patients (aged 17–91, mean 62; 46% men, 54% women); 17% with colon/rectal cancer)	Colon, rectum	Symptom type – pain; cancer site – rectum; social class – lower, procrastination; worry over health; family history	9	;	Strong
Worden and Weisman (1975)	Massachusetts, USA	Prospective observational	125 patients (aged 19–59, 38% men, 62% women), 22% with colon cancer	Colon	Non-recognition of symptom seriousness; denial; powerlessness; comorbidity; fatigue		Age; sex; marital status; socioeconomic status; family history	Strong /
Holliday and Hardcastle (1979)	England	Prospective observational	200 patients (58% men, mean age 66; 42% women mean age 67)	Colorectal	Non-recognition of symptom seriousness	Advice from social network		Moderate
MacAdam (1979)	England	Prospective observational	150 patients (79% with colon/rectal cancer), 105 GPs	Colon, rectum	Cancer site – rectum	Cancer site – colon; symptom type – abdominal pain, bleeding	e Socioeconomic status; age; sex; social isolation; frequency of consulting	Moderate
Rubin et <i>al</i> (1980)	Israel	Prospective observational	100 patients (aged 36-85, mean 64; 66% men, 34% women)	Colorectal	Non-recognition of symptom seriousness	Symptom type – abdominal pain, weakness	0	Strong
McDermott et al (1981)	Australia	Retrospective observational	1228 patients (55% men, mean age 61; 45% women, mean age 59)	Rectum			Age; sex; symptom type	Moderate
Anon (1982)	USA	Cross-sectional	804 members of the public (aged 40+)	Colorectal	Non-recognition of symptom seriousness; lack of knowledge; lack of routine screening <sup>a</sup>			Insufficient
Nilsson et al (1982)	Sweden	Retrospective observational	284 patients (aged 20-99; 52% men, 48% women)	Colorectal	Symptom type – pain, bleeding, bowel disturbance <sup>a</sup>			Insufficient
Turunen and Peltokallio (1982)	Finland	Prospective observational	100 patients (45% men, 55% women	Colorectal	Age – <50; sex – male			Moderate
Pitluk and Poticha (1983)	Illinois, USA	Retrospective observational	826 patients (31 aged ≤40; 45% men, 55% women)	Colorectal	Age – younger			Moderate
Galloway et al (1984)	Scotland	Retrospective observational	481 patients (92.5% aged 50+; 50% men, 50% women)	Colorectal	Age – younger; symptom type – rectal bleeding			Strong
MacArthur and Smith (1984)	England	Prospective observational	127 patients	Colorectal	Symptom type – weight loss, rectal pain;	Symptom type – abdominal pain, nausea; advice from social network	<u> </u>	Strong
Funch (1985)	Washington, USA	Prospective observational	294 patients (aged 18-85; 49% men, 51% women)	Colorectal	Other life events; feeling better; self-treatment			Moderate
Anon (1986)	USA	Cross-sectional	2525 members of the public (aged 40+)	Colorectal	Lack of awareness of screening; lack of knowledge <sup>a</sup>			Insufficient
MacDonald and Freeling (1986)	England	Cross-sectional	171 GP patients (aged 55+; 50% men, 50% women)	Colorectal	Ü	Recognition of symptoms; symptom type – bleeding <sup>a</sup>		Moderate
	Washington, USA	Prospective observational	306 patients (aged 18-85; 50% men, 50% women)	Colorectal	Sex – female; cancer site – rectum (female)/colon (male); non-recognition of symptom seriousness		Age; education	Strong
Robinson et al (1986)	Israel	Retrospective observational	445 patients (54% men, 46% women)	Colorectal	Widowhood	Residence – urban	Age; sex	Strong
Samet et al (1988) Ratcliffe	New Mexico, USA England	Prospective observational Prospective	800 patients (aged 65–100, mean 72), 28% with colorectal cancer 332 patients (aged 30–100, mean		Race – white Hispanic; sex – male; income – lower Family history; cancer	Previous cancer diagnosis; regular check-ups Comorbidity – diverticular disease	Age; availability of vehicle; social support; participation in screening	Strong Strong
et al (1989)	Ü	observational	70; 51% men, 49% women)		site – rectum	,		Ü
Dent et al (1990)	Australia	Cross-sectional	93 patients with rectal bleeding (aged 35–85, median 55; 54% men, 46% women), 58 GPs	Colorectal	Consulting non-medical professional; self-treatment; less worry (self-diagnosis); education level – lower	Previous rectal bleeding; regularly checking toilet paper or faeces; worry that bleeding means cancer	Age; sex; social support; income; ethnicity; occupation	Strong



 Table I (Continued)

British Journal of Cancer (2008) **98**(1), 60-70

Author(s)	Location	Study type	Participants	Cancer site	Factors which increase delay	Factors which decrease delay	No impact on delay	Evidence
Mor et <i>al</i> (1990)	Rhode Island, USA	Prospective observational	625 patients (aged 45–90; 31% men, 69% women), 46% with colorectal cancer	Colorectal	Non-recognition of symptom seriousness; age – younger; symptom type – bleeding, altered bowel habit	Comorbidity		Strong
Prohaska et al (1990)	Washington, USA	Prospective observational	254 patients (48% men; 52% women)	Colon, rectum	Non-recognition of symptom seriousness; symptom type – rectal pain; too busy; fear	Symptom type – abdominal pain	Age; income	Strong
Tanum et al (1991)	Norway	Retrospective observational	117 patients (aged 35–91; 21% men, 79% women)	Anus	Self-treatment			Insufficient
Byles <i>et al</i> (1992)	Australia		1221 members of public (aged 40+; 49% men; 51% women), 20% with rectal bleeding	Rectum	Non-recognition of symptom seriousness; embarrassment; fear; self-diagnosis			Moderate
Marble et <i>al</i> (1992)	Connecticut, USA	Retrospective observational	100 patients (50 aged 14–40, mean 36; 50 aged 49–86, mean 70)	Colorectal	Age – younger			Strong
Kemppainen et al (1993)	Finland	Retrospective observational	178 patients (aged 27–97, mean 91; 44% men, 56% women)	Colorectal	Age and sex $-$ male $<$ 65, female 80+			Moderate
Vineis et al (1993)	Italy	Prospective observational	330 patients, 29% with colon cancer (58% men, 42% women)	Colon		Education level – higher		Strong
Curless et al (1994)	England	Prospective observational	273 patients (aged 25–93, median 68; 56% men, 44% women)	Colorectal	Presentation with non-specific symptoms; non-recognition of symptom seriousness		Age	Strong
Arbman et <i>al</i> (1996)	Sweden	Retrospective observational	554 patients (aged 30–95; 51% men, mean age 70; 49% women, mean age 72), 39% with rectal, 61% with colon cancer	Colon, rectum		Presenting as emergency	Age	Strong
Porta et <i>al</i> (1996)	Spain	Prospective observational	183 patients (mean age 67; 66% men, 34% women)	Colon, rectum	Age – older; sex – male; illiteracy; social class – lower; unemployment non-recognition of symptom seriousness		Marital status; family history	Strong
Mulcahy and O'Donoghue (1997)	Ireland	Prospective observational	777 patients (aged 26–92, mean 68; 54% men, 46% women)	Colorectal	Age – younger; cancer site – rectum	Symptom type – obstruction	Sex	Strong
Camilleri- Brennan and Steele (1999)	Scotland	Cross-sectional	1004 adult members of the public (mean age 50, 40% men, 60% women)	Colorectal	Lack of knowledge <sup>a</sup>	Experience through social network		Moderate
Majumdar et al (1999)	North Carolina USA	a, Retrospective observational	194 patients (aged 15-95, mean 66; 53% men, 47% women)	Colorectal	Symptom type – weight loss	Symptom type – obstruction	Age; sex; cancer site	Strong
Roncoroni et al (1999)	Italy	Prospective observational	100 patients (aged 38–89; 54% men, 46% women)	Colorectal	Non-recognition of symptom seriousness	Advice from social network		Strong
Sladden et al (1999)	Australia		903 GP attenders (aged 50+, mean 66; 44% men, 56% women)	Rectum	Non-recognition of symptom seriousness; self-treatment; previous rectal bleeding; sex – male	Blood in toilet; advice from social network; worry that bleeding means cancer		Strong
Young et al (2000)	Australia	Prospective observational	100 patients (aged 43–92, mean 70; 52% men, 48% women)	Colorectal	Sex – male; non-recognition of symptom seriousness	Symptom type – pain, bleeding		Strong
de Nooijer et al (2001)	The Netherlands	Qualitative interviews	23 patients (mean age 52; 43% men, 57% women), 26% with colon cancer, 10 GPs	Colon	Non-recognition of symptom seriousness; cancer-site – colon; fear of cancer	Fear of cancer; trust in GP		Strong
Mariscal et al (2001)	Spain	Prospective observational	217 patients (aged 59–74, mean 65; 59% men, 41% women), 73% with colon cancer	Large bowel	Education level – higher	Comorbidity; symptom type – pain bleeding; first presenting at hospital multiple symptoms	,	Strong

Author(s) Location	Location	Study type Participants		Cancer site	Factors which increase delay	Cancer site Factors which increase delay Factors which decrease delay No impact on delay	Evidence
Bain et al (2002)	Scotland	Qualitative	61 patients, 34 relatives	Colorectal	Symptom denial or re-definition; early presentation; residence – rural		Strong
Pullyblank et al England (2002)	England	Cross-sectional	Cross-sectional 77 GP attenders (aged 19–77, Colorectal median 42; 40% men, 60% women)	Colorectal	Lack of awareness <sup>a</sup>	Improved media publicityª	Moderate
Cockbum et al Australia (2003)	Australia	Cross-sectional	Cross-sectional 1332 members of public (aged 40+; 40% men; 60% women)	Colorectal	Non-recognition of symptom seriousness; self-diagnosis; sex – female: marital status – married <sup>a</sup>	Education level – higher; higher perception of risk; belief in benefit of early detection <sup>a</sup>	Moderate
Langenbach et al (2003)	Germany	Prospective observational	70 patients (54% men, mean age Colon, rectum Fear of investigation; symptom 68, 46% women, mean age 65), denial; marital status – divorces 57% with colon and 43% with rectal income – welfare	Colon, rectum	Fear of investigation; symptom denial; marital status – divorced; income – welfare	Additional health insurance; marital status – married	Moderate
McCaffery et al UK wide (2003)	UK wide	Cross-sectional	Cross-sectional 1637 members of public (aged 16-74; 46% men, 54% women)	Colorectal	Lack of awareness; negative attitude about cancer <sup>a</sup>	Knowledge; age; sex; education level <sup>a</sup>	ıcation Moderate

1999; Mariscal et al, 2001; McCaffery et al, 2003) and sex (Worden and Weisman, 1975; MacAdam, 1979; McDermott et al, 1981; Turunen and Peltokallio, 1982; Marshall and Funch, 1986; Robinson et al, 1986; Samet et al, 1988; Dent et al, 1990; Kemppainen et al, 1993; Porta et al, 1996; Mulcahy and O'Donoghue, 1997; Majumdar et al, 1999; Sladden et al, 1999; Young et al, 2000; Mariscal et al, 2001; Cockburn et al, 2003; McCaffery et al, 2003) had no impact on delay. Furthermore, there was no relationship between delay and lower socioeconomic status (Hackett et al, 1973; Worden and Weisman, 1975; MacAdam, 1979; MacArthur and Smith, 1984; Samet et al, 1988; Prohaska et al, 1990; Porta et al, 1996; Langenbach et al, 2003), although some studies suggested that this might be associated with increased delay. Rural residence (Robinson et al, 1986; Bain et al, 2002) and lower levels of education (Marshall and Funch, 1986; Dent et al, 1990; Vineis et al, 1993; Porta et al, 1996; Mariscal et al, 2001; Cockburn et al, 2003; McCaffery et al, 2003) were both found to increase delay.

## Factors influencing practitioner delay

Twenty-nine papers considered factors that influence practitioner delay. More than three-quarters (n=24) identified factors that increased delay and less than half (n=12) factors that decreased delay (Figure 3).


#### Practitioner behaviour

The most commonly identified themes associated with delayed referral related to initial diagnosis and activity of the practitioner. Misdiagnosis, occurring either through treating patients symptomatically or attributing symptoms to a health problem other than colorectal cancer, resulted in increased time to referral (Spasov, 1978; Holliday and Hardcastle, 1979; Rubin et al, 1980; Zaichuk, 1980; Nilsson et al, 1982; Turunen and Peltokallio, 1982; Funch, 1985; Dixon et al, 1990; Mansson, 1990; Edwards et al, 1991; Harris and Simson, 1998; Roncoroni et al, 1999; Young et al, 2000). In addition, failure to examine the patient, usually rectal examination (Spasov, 1978; Holliday and Hardcastle, 1979; Rubin et al, 1980; Zaichuk, 1980; Turunen and Peltokallio, 1982; MacArthur and Smith, 1984; Dixon et al, 1990; Mansson, 1990; Tanum et al, 1991; Kemppainen et al, 1993; Roncoroni et al, 1999; Young et al, 2000; Langenbach et al, 2003), or receiving negative or false negative test results (Funch, 1985; Kemppainen et al, 1993; Harris and Simson, 1998) contributed to the delay. One qualitative study suggested that early presentation on the part of the patient could actually increase delay if disease went undetected or was misdiagnosed as benign (Bain et al, 2002). In addition, some patients identified practitioners as gatekeepers and a potential barrier to their referral since the patient waited for the GP to act on their behalf (Bain et al, 2002). Although limited, there is some evidence to suggest that appropriate referral and use of referral guidelines is associated with reduced delay (Holliday and Hardcastle, 1979; Debnath et al, 2002; Eccersley et al, 2003). Practitioners in rural areas were less likely to refer, due to the distance from specialist services (Sladden and Thomson, 1998) (Table 2).

### **Presenting symptom**

Although the nature of symptoms will undoubtedly have contributed to referral decisions, it was difficult to reach definitive conclusions about their influence. For some patients, experiencing pain resulted in more rapid referral (Mariscal *et al*, 2001), whereas for others this had no impact (Young *et al*, 2000). Similarly, presenting with rectal bleeding could lead both to a more rapid (Sladden and Thomson, 1998; Mariscal *et al*, 2001) or more delayed outcome (Rubin *et al*, 1980; Mansson, 1990; Edwards *et al*,

Clinical Studi



Factor included only if supported by studies providing strong or moderate levels of evidence  $\approx$ Found in single study; \*found in  $\geqslant$  50% of studies considering factor; \*\*found in  $\geqslant$  75% of studies considering factor

Figure 3 Main factors associated with practitioner delay and direction of influence.

1991). Evaluation of the impact of tumour site on referral decision demonstrated that patients with rectal cancers were less likely to experience delay than those with colon cancers (MacAdam, 1979; Marshall and Funch, 1986; Robinson *et al*, 1986; Ratcliffe *et al*, 1989; Arbman *et al*, 1996).

#### Patient history

Consultation patterns related to obtaining a diagnosis were also found to be of relevance, with those patients, often women, who frequently consulted their general practitioner following a nonconclusive initial visit, more likely to experience delayed referral (MacAdam, 1979; Turunen and Peltokallio, 1982; Marshall and Funch, 1986). Similarly, those lacking continuity of care could also suffer delay, although a second opinion might precipitate referral (Bain *et al*, 2002). Patients with co-existing disease were likely to be referred more quickly (Mariscal *et al*, 2001).

#### Patient characteristics

There was some evidence relating to the impact of certain patient characteristics on practitioners' referral patterns. Older patients were in general referred more quickly (Nilsson *et al*, 1982; Turunen and Peltokallio, 1982; Pitluk and Poticha, 1983; Robinson *et al*, 1986; Sladden and Thomson, 1998), and there is some evidence of an association between delay and social class, with those from the lower end of the socioeconomic spectrum experiencing a longer wait to referral (MacArthur and Smith, 1984). There was however, no conclusive relationship between patient sex and referral delay (Turunen and Peltokallio, 1982; Marshall and Funch, 1986; Robinson *et al*, 1986; Arbman *et al*, 1996).

#### **DISCUSSION**

The importance of colorectal cancer in terms of its burden to society is well established; the benefits of presentation and diagnosis

early in the course of the disease are clear. Yet although early diagnosis is desirable, it is also difficult and delays can occur at various points in the process. Understanding why delay occurs is the first step to reducing it. This paper presents a comprehensive, systematic review of the literature relating to the reasons for patient and primary care delay in the diagnosis of colorectal cancer. We found evidence of an association between delay and an extensive number of factors concentrated around four emergent themes: symptoms, patient history, patient characteristics and behaviour.

A strength of this review is the inclusion of studies in any language, reducing the potential for bias introduced by the exclusion of papers published in non-English language journals, which may be more inclined to show negative results (Egger et al, 1997). The main limitation of the review relates to substantial heterogeneity between included studies. The nature of the topic and variability in study quality and reporting made it neither possible nor appropriate to pool data for meta-analysis. Rather, we graded study evidence by the robustness of its methodology and analysis, allowing us to weight each study in our composite assessment of delay-related factors. A previous systematic review of delay in breast cancer concluded that most studies were of poor quality and that the strength of evidence was inadequate to inform development of strategies to shorten delay (Ramirez et al, 1999). Half of all studies included in this review provided strong evidence in relation to the factors they reported, and a further third provided moderate evidence. It is encouraging to note that most of these papers have been published since 1990; almost half in the last decade. Furthermore, we identified considerably more evidence than previous narrative and systematic reviews conducted as part of evidence-based guidelines (Carter and Winslet, 1998; Scottish Intercollegiate Guidelines Network, 2003).

One important finding of this review centres on the complex relationship between presentation behaviour and presenting symptoms. The evidence suggests that if delay is to be reduced, what is important is not simply patients' awareness of symptoms but rather their recognition and understanding of the potential seriousness of those symptoms. The implications of this are not

 Table 2
 Practitioner associated delay factors

Author(s)	Location	Study type	Participants	Cancer site	Factors which increase delay	Factors which decrease delay	No impact on delay	Evidence
Spasov (1978)	Russia	Retrospective observational	382 patients	Rectum	Initial misdiagnosis; inadequate investigation			Unable to determine
Holliday and	England	Prospective	200 patients (58% men, mean age	Colorectal	Failure to examine; initial			Moderate
Hardcastle (1979)	Ü	observational	66; 42% women mean age 67)		misdiagnosis; inappropriate referral			
MacAdam (1979)	England	Prospective observational	150 patients (79% with colon/rectal cancer), 105 GPs	Colon, rectum	Cancer site – colon	Cancer site – rectum	Regular consulting rate of patient	Moderate
Rubin et al 1980)	Israel	Prospective observational	100 patients (aged 36-85, mean 64; 66% men, 34% women)	Colorectal	Initial misdiagnosis; failure to examine; symptom type – bleeding	7		Strong
Zaichuk (1980)	Russia	Retrospective observational	55 patients	Rectum	Failure to examine; initial misdiagnosis	•		Unable to determine
Nilsson et al (1982)	Sweden	Retrospective observational	284 patients (aged 20-99; 52% men, 48% women)	Colorectal		Adequate examination; Accurate tests <sup>a</sup>	Patient age	Insufficient
Turunen and Peltokallio (1982)	Finland	Prospective observational	100 patients (45% men, 55% women	Colorectal	Patient age — <50; patient sex — male; initial misdiagnosis; failure to examine; frequent attendance by patient			Moderate
Pitluk and Poticha (1983)	Illinois, USA	Retrospective observational	826 patients (31 aged ≤40; 45% men, 55% women)	Colorectal	Patient age – younger			Moderate
MacArthur and Smith (1984)	England	Prospective observational	127 patients	Colorectal	Failure to examine; patient social class – lower	Symptom type – constipation		Strong
, ,	Washington, USA	Prospective observational	294 patients (aged 18-85; 49% men, 51% women)	Colorectal	Initial misdiagnosis; inaccurate tests	71		Moderate
Marshall and Funch (1986)	Washington, USA	Prospective observational	306 patients (aged 18–85; 50% men, 50% women)	Colorectal	Patient sex – female; cancer site – colon; frequent attendance by patient	′		Strong
Robinson et al (1986)	Israel	Retrospective observational	445 patients (54% men, 46% women)	Colorectal	Cancer site – rectum		Patient age; patient sex	Strong
Ratcliffe et al (1989)	England	Prospective observational	332 patients (aged 30–100, mean 70; 51% men, 49% women)	Colorectal	Cancer site – rectum	Cancer site – left sided carcinoma	F	Strong
Dixon et al (1990)	England	Retrospective observational	376 patients (aged 31–91, median 67) referred by 151 GPs	Colorectal	Initial misdiagnosis; failure to examine <sup>a</sup>	Awareness <sup>a</sup>		Insufficient
Mansson (1990)	Sweden	Retrospective observational	42 patients (aged 45–92; 43% men, 57% women)	Colorectal	Initial misdiagnosis; failure to examine; symptom type - bleeding			Moderate
Edwards et al (1991)	Wales	Retrospective observational	22 patients (aged 45 – 81, mean 63; 50% men, 50% women)	Anus	Symptom type – bleeding; initial misdiagnosis			Moderate
Tanum et al (1991)	Norway	Retrospective observational	,	Anus	Failure to examine <sup>a</sup>			Insufficient
Jones and Dudgeon (1992)	England	Retrospective observational	245 GPs, 1465 patients (>300 with colon cancer)	Colon		Cancer site – colon		Moderate
Kemppainen et al (1993)	Finland	Retrospective observational	178 patients (aged 27–97, mean 91; 44% men, 56% women)	Colorectal	Failure to examine; inaccurate tests	5		Moderate
Arbman <i>et al</i> (1996)	Sweden	Retrospective observational	554 patients (aged 30–95; 51% men, mean age 70; 49% women, mean age 72), 39% with rectal and 61% with colon cancer		Patient sex – female	Cancer site – rectum		Strong
Harris and Simson (1998)	England	Retrospective observational	17 patients (aged 43–86, mean 72; 59% men, 41% women)	Colorectal	Initial misdiagnosis; inaccurate tests			Moderate
Sladden and Thomson (1998)	Australia		68 GPs (aged 32–67; median 44)	Rectum	Practice location – rural	Patient age – older; symptom type – blood in toilet; no visible cause; multiple episodes of bleeding	e	Strong



Continued)	
e 2 (C	
Tabl	

	( )						
Author(s) Location	Location	Study type	Study type Participants	Cancer site	Factors which increase delay	Cancer site Factors which increase delay Factors which decrease delay No impact on delay	Evidence
Roncoroni et al Italy (1999)	ıl İtaly	Prospective observational	100 patients (aged 38–89; 54% men. 46% women)	Colorectal	Initial misdiagnosis; failure to examine		Strong
et al	Australia	Prospective observational	43–92, mean women)	Colorectal	Initial misdiagnosis; failure to examine; misinterpretation of results	Presenting symptom	Strong
Mariscal et al (2001)	Spain	Prospective observational	217 patients (aged 59–74, mean 65; 59% men, 41% women), 73% with colon cancer	Large bowel		Comorbidity, symptom type – pain, bleeding	Strong
Bain et <i>al</i> (2002)	Scotland	Qualitative interviews	61 patients, 34 relatives	Colorectal	Lack of continuity; undetected disease; gate-keeping		Strong
Debnath et al England (2002)	England	Retrospective observational	239 referrals; 92 GPs	Colorectal	)	Compliance with referral guideline <sup>a</sup>	Insufficient
Eccersley et al England (2003)	England	Prospective observational	180 urgent referrals	Colorectal		Appropriate use of urgent referrals <sup>a</sup>	Insufficient
Langenbach et al (2003)	Germany	Prospective observational	70 patients (54% men, mean age Colon, rectum Patient marital status – married; 68, 46% women mean age 65), 57% with colon, 43% with rectal cancer	Colon, rectum	Patient marital status – married; failure to examine	Patient marital status – widowed; additional health insurance	Moderate

Study infers finding; (non-English language paper).

without difficulty. For the majority of patients presenting to primary care, symptoms such as rectal bleeding and change in bowel habit are attributable to benign, self-limiting illness. Interpretation of these symptoms as benign will therefore usually be correct. However, for the minority of patients whose symptoms are due to colorectal cancer, delays if long enough may lead to more advanced stage disease and less chance of cure. Thus, considerable emphasis must be placed on highlighting the potentially significant nature of symptoms, despite their commonality. The challenge lies in achieving a suitable balance, which targets the appropriate population without creating undue fear, overburdening primary care services with patients seeking reassurance or clogging up scarce investigative services. This is particularly important given the paradoxical relationship that can exist between delay and fear of a potential cancer symptom.

Although some patients denied their symptoms or re-defined them in relation to benign disease, self-diagnosis and self-treatment were common themes across studies. This may go some way to explaining why patient delay was found to be greater for rectal than for colon cancers. It is likely that many people will associate rectal bleeding with haemorrhoids or some other benign ano-rectal problem. Embarrassment may deter presentation. As such, patients may not attend with the symptom until it becomes problematic; thus for example, the presence of pain reduces delay. Interestingly, patients with comorbidity also delayed less, perhaps due to their already frequent attendance in practice and the ease with which new problems could then be discussed.

The most common reasons for practitioner delay related to initial misdiagnosis and insufficient examination. This is in keeping with findings from previous reviews of delay in cancer diagnosis and is similar to those reported for hospital-related delay (Goodman and Irvin, 1993; Potter and Wilson, 1999). Lower gastrointestinal symptoms are common in patients presenting to primary care and the challenge of appropriate referral is a significant one. The complexity surrounding identification of those patients requiring further investigation has led to the production of several guidelines, all with the aim of facilitating earlier diagnosis. Implicit within these is examination, either to determine whether the patient has an abdominal or rectal mass, or to confirm the existence of a benign explanation. Yet, this review suggests that at least a quarter of patients and perhaps as many as three quarters do not receive a rectal examination (Holliday and Hardcastle, 1979; Rubin et al, 1980; Nilsson et al, 1982; Turunen and Peltokallio, 1982; MacArthur and Smith, 1984; Dixon et al, 1990; Kemppainen et al, 1993; Roncoroni et al, 1999; Young et al, 2000; Langenbach et al, 2003). The full impact of the use of referral guidelines is not yet clear; there is some evidence to suggest that they may reduce delay, but the strength of that evidence to date is limited. Furthermore, we found no intervention studies related to reducing patient or practitioner delay for colorectal cancer. Consequently, the impact of existing initiatives, such as guidelines, must be investigated further.

The NHS is currently rolling out a bowel cancer screening programme; it commenced in England and is due to achieve nationwide coverage by 2009 (http://cancerscreening.org.uk/bowel). The programme targets men and women aged 60-69 (50-74 in Scotland) and offers biennial screening via home faecal occult blood test kits. The full impact of the programme on patients' response to bowel symptoms is likely to be complex and will require evaluation. Nonetheless, it is likely that such screening will have some influence on pre-hospital delay, possibly through raising awareness of bowel symptoms and their potential seriousness, with consequent earlier presentation.

However, the bowel screening programme is aimed at detecting early stage disease in asymptomatic patients. Consequently, delays caused by some factors identified in this review, such as fear of cancer, denial of symptoms, initial practitioner misdiagnosis or failure to fully examine patients with rectal bleeding, will most

Clinical Studies



likely be unaffected by the screening programme. Furthermore, a negative screening result may give patients false reassurance if they subsequently develop symptoms, an occurrence that has already been found to contribute to practitioner delay (Funch, 1985; Kemppainen et al, 1993; Harris and Simson, 1998).

The findings from this review would suggest that the way ahead, although clear, is also complex. If we are to reduce delay in the prehospital phase of colorectal cancer diagnosis, we must address two main areas. Firstly, we must overcome the dilemma faced by patients, that of when to categorise nonspecific symptoms as nonserious. Attributing symptoms to benign disease may be entirely appropriate and as such, difficult to influence. Achieving this may include public education, but it is also likely to involve greater awareness of how symptoms are interpreted in the context of preexisting disease, patient experience, social circumstances and life priorities. Such focus, away from ensuring recognition of symptoms and towards improving understanding of symptoms, will in turn require a shift in thinking on the part of the medical and research communities.

Secondly, we must influence the circumstances under which practitioners decide that further examination, investigation and referral are appropriate. This may require changes to existing guidelines, whereby physical examination and laboratory investigation are made explicit rather than implicit in the decision to refer. It may also require a change in practice, resulting in physical examination of all those who present with lower gastrointestinal symptoms, regardless of age, previous history or symptom duration. The initiation of such changes may already be underway, and indeed the recently published NICE Referral Guidelines for Suspected Cancer, which this review was intended to inform, now explicitly state that digital rectal examination should always be carried out in patients with unexplained lower GI symptoms (National Institute for Health and Clinical Excellence, 2005). What is certain is that pre-hospital delay in colorectal cancer is avoidable and it must be addressed if outcomes and survival are to be improved.

#### ACKNOWLEDGEMENTS

We acknowledge the support of Michere Beaumont, Catherine McNeill (Research Secretaries), Jane Goodfellow (Dissemination and Information Officer) and Madeline Young (Subject Librarian), University of Glasgow in carrying out this project. We thank David Mant for his input into the project, Joan Austoker for help in identifying international contacts, and Jolanta Astle, Simon Browne, Yulia Gaidakova, Karen Kane, Marina Novikova, Gaby Vojt and Phil Wilson for translation of non-English language articles. Finally, we thank the authors, cancer leads and other contacts who responded to our request for relevant work. This study was funded by the UK Department of Health Policy Research Programme (Project reference 1217522).

#### REFERENCES

- Anon (1982) Cancer of the colon and rectum: public misconceptions and a gap in doctor-patient communications. Urban Health 11: 46-48
- Anon (1986) Early detection of colorectal cancer. Cancer Nurs 9(6): 342 Arbman G, Nilsson E, Storgren-Fordell V, Sjodahl R (1996) A short
- diagnostic delay is more important for rectal cancer than for colonic cancer. Eur J Surg 162: 899 - 904
- Australian Cancer Network (2006) Clinical practice guidelines for the prevention, early detection and management of colorectal cancer: a guide for general practitioners. www.cancerscreening.gov.au/internet/ screening/publishing.nsf/content/bw-gp-crc-guide/\$file/gp-crc-guide.pdf (accessed on 11 July 2007)
- Bain NSC, Campbell NC, Ritchie LD, Cassidy J (2002) Striking the right balance in colorectal cancer - a qualitative study of rural and urban patients. Fam Pract 19(4): 369-374
- Benson AB, Desch CE, Flynn PJ, Krause C, Loprinzi CL, Minsky BD, Petrelli NJ, Pfister DG, Smith TJ, Somerfield MR (2000) 2000 update of American Society of Clinical Oncology colorectal cancer surveillance guidelines. J Clin Oncol 18(20): 3586-3588
- Byles JE, Redman S, Hennrikus D, Sanson-Fisher RW, Dickinson J (1992) Delay in consulting a medical practitioner about rectal bleeding. J Epidemiol Community Health 46: 241 - 244
- Camilleri-Brennan J, Steele RJC (1999) A comparative study of knowledge and awareness of colorectal and breast cancer. Eur J Surg Oncol 25: 580 - 583
- Carter S, Winslet M (1998) Delay in the presentation of colorectal carcinoma: a review of causation. Int J Colorectal Dis 13: 27-31
- Cockburn J, Paul C, Tzelepis F, McElduff P, Byles J (2003) Delay in seeking advice for symptoms that potentially indicate bowel cancer. Am J Health Behav 27(4): 401-407
- Curless R, French JM, Williams GV, James OFW (1994) Colorectal carcinoma: do elderly patients present differently? Age Ageing 23:
- de Nooijer J, Lechner L, de Vries H (2001) Help-seeking behaviour for cancer-symptoms: perceptions of patients and General Practitioners. Psychooncology 10(6): 469-478
- Debnath D, Dielehner N, Gunning KA (2002) Guidelines, compliance, and effectiveness: a 12 months' audit in an acute district general healthcare trust on the two week rule for suspected colorectal cancer. Postgrad Med J 78: 748-751

- Dent OF, Goulston KJ, Tennant CC, Langeluddecke P, Mant A, Chapuis PH, Ward M, Bokey EL (1990) Rectal bleeding: patient delay in presentation. Dis Colon Rectum 33(10): 851-857
- Department of Health (2000) Referral Guidelines for Suspected Cancer. London: DoH
- Devlin HB, Plant JA, Morris D (1973) The significance of the symptoms of carcinoma of the rectum. Surg Gyneacol Obstet 137: 399 - 402
- Dixon AR, Thornton-Holmes J, Cheetham NM (1990) General practitioners' awareness of colorectal cancer: a 10 year review. BMJ **301:** 152 – 153
- Eccersley AJ, Wilson EM, Makris A, Novell JR (2003) Referral guidelines for colorectal cancer - do they work? Ann R Coll Surg Engl 85: 107-110
- Edwards AT, Morus LC, Foster ME, Griffith GH (1991) Anal cancer: the case for earlier diagnosis. J R Soc Med 84: 395-397
- Egger M, Zellweger-Zahner T, Schneider M, Junker C, Lengeler C, Antes G (1997) Language bias in randomised controlled trials published in English and German. Lancet 350: 326-329
- Funch DP (1985) Diagnostic delay in symptomatic colorectal cancer. Cancer 56: 2120 - 2124
- Galloway DJ, Burns HJG, Bear H, Jarret F, Boyle P, George WD (1984) Colorectal cancer in young adults. Clin Oncol 10: 205-211
- Goodman D, Irvin TT (1993) Delay in the diagnosis and prognosis of carcinoma of the right colon. Br J Surg 80: 1327 - 1329
- Hackett TP, Cassem NH, Raker JW (1973) Patient delay in cancer. N Engl J Med 289(1): 14-20
- Harris GJC, Simson JNL (1998) Causes of late diagnosis in cases of colorectal cancer seen in a district general hospital over a 2-year period. Ann R Coll Surg Engl 80: 246-248
- Holliday HW, Hardcastle JD (1979) Delay in diagnosis and treatment of symptomatic colorectal cancer. Lancet 1: 309-311
- Jones RVH, Dudgeon TA (1992) Time between presentation and treatment of six common cancers: a study in Devon. Br J Gen Pract 42:
- Kemppainen M, Raiha I, Rajala T, Sourander L (1993) Delay in diagnosis of colorectal cancer in elderly patients. Age Ageing 22: 260-264
- Langenbach MR, Schmidt J, Neumann J, Zirngibl H (2003) Delay in treatment of colorectal cancer: multifactorial problem. World J Surg 27:



- MacAdam DB (1979) A study in general practice of the symptoms and delay patterns in the diagnosis of gastrointestinal cancer. *J R Coll Gen Pract* **29:** 723 729
- MacArthur C, Smith A (1984) Factors associated with speed of diagnosis, referral and treatment in colorectal cancer. J Epidemiol Community Health 38: 122-126
- MacDonald L, Freeling P (1986) Bowels: beliefs and behaviour. Fam Pract 3(2): 80-84
- Macdonald S, Macleod U, Campbell NC, Weller D, Mitchell E (2006) Systematic review of factors influencing patient and practitioner delay in diagnosis of upper gastrointestinal cancer. *Br J Cancer* **94:** 1272–1280
- Majumdar SR, Fletcher RH, Evans AT (1999) How does colorectal cancer present? Symptoms, duration, and clues to location. *Am J Gastroenterol* **94**(10): 3039 3045
- Mansson J (1990) The diagnosis of colorectal cancer experiences from the community of Kungsbacka, Sweden. Scand J Prim Health Care 8: 31–35
- Marble K, Banerjee S, Greenwald L (1992) Colorectal carcinoma in young patients. *J Surg Oncol* 51: 179-182
- Mariscal M, Llorca J, Prieto D, Delgado-Rodriguez M (2001) Determinants of the interval between the onset of symptoms and diagnosis in patients with digestive tract cancers. *Cancer Detect Prevent* 25(5): 420-429
- Marshall JR, Funch DP (1986) Gender and illness behavior among colorectal cancer patients. Women and Health 11(3-4): 67-82
- McArdle CS, Hole DJ (2002) Outcome following surgery for colorectal cancer: analysis by hospital after adjustment for case-mix and deprivation. *Br J Cancer* 86: 331-335
- McCaffery K, Wardle J, Waller J (2003) Knowledge, attitudes, and behavioural intentions in relation to the early detection of colorectal cancer in the United Kingdom. *Prev Med* 36: 525-535
- McDermott F, Hughes E, Pihl E, Milne BJ, Price A (1981) Symptom duration and survival prospects in carcinoma of the rectum. Surg Gynecol Obstet 153(3): 321-326
- Mitchell E, Sullivan F (2001) A descriptive feast but an evaluative famine: systematic review of published articles on primary care computing during 1980-97. BMJ 322: 279-282
- Mor V, Masterson-Allen S, Goldberg R, Guadagnoli E, Wool MS (1990) Prediagnostic symptom recognition and help-seeking among cancer patients. J Community Health 15(4): 253 – 266
- Mulcahy HE, O'Donoghue DP (1997) Duration of colorectal cancer symptoms and survival: the effect of confounding clinical and pathological variables. *Eur J Cancer* 33(9): 1461–1467
- National Institute for Health and Clinical Excellence (2005) Referral Guidelines for Suspected Cancer: Clinical Guideline 27. London: NICE
- Nichols S, Waters WE, Fraser JD, Wheeller MJ, Ingham SK (1981) Delay in the presentation of breast symptoms for consultant investigation. Community Med 3: 217-225
- Nilsson E, Bolin S, Sjodahl R (1982) Carcinoma of the colon and rectum. Delay in diagnosis. *Acta Chir Scand* 148: 617-622
- Parkin DM, Bray F, Ferlay J, Pisani P (2001) Estimating the world cancer burden: GLOBOCAN 2000. *Int J Cancer* **94:** 153 156
- Parkin DM, Pisani P, Ferlay J (1999) Estimates of the worldwide incidence of 25 major cancers in 1990. Int J Cancer 80: 827 – 841

- Pitluk H, Poticha SM (1983) Carcinoma of the colon and rectum in patients less than 40 years of age. Surg Gynecol Obstet 157: 355-357
- Porta M, Gallen M, Belloc J, Malats N (1996) Predictors of the interval between onset of symptoms and first medical visit in patients with digestive tract cancer. *Int J Oncol* 8: 941–949
- Potter MA, Wilson RG (1999) Diagnostic delay in colorectal cancer. J R Coll Surg Edinb 44: 313 – 316
- Prohaska TR, Funch D, Blesch KS (1990) Age patterns in symptom perception and illness behavior among colorectal cancer patients. *Behav Health Aging* 1(1): 27 39
- Pullyblank AM, Dixon N, Dixon AR (2002) The impact of bowel cancer awareness week. *Colorectal Dis* 4: 483-485
- Ramirez AJ, Westcombe AM, Burgess CC, Sutton S, Littlejohns P, Richards MA (1999) Factors predicting delayed presentation of symptomatic breast cancer: a systematic review. *Lancet* 353: 1127-1131
- Ratcliffe R, Kiff RS, Kingston RD, Walsh SH, Jeacock J (1989) Early diagnosis in colorectal cancer. Still no benefit? J R Coll Surg Edinb 34: 152-155
- Robinson E, Mohilever J, Zidan J, Sapir D (1986) Colorectal cancer: incidence, delay in diagnosis and stage of disease. Eur J Cancer Clin Oncol 22(2): 157 161
- Roncoroni L, Pietra N, Violi V, Sarli L, Choua O, Peracchia A (1999) Delay in the diagnosis and outcome of colorectal cancer: a prospective study. Eur J Surg Oncol 25: 173–178
- Rubin M, Zer M, Dintsman M (1980) Factors influencing delay in treatment of cancer of the rectum and colon in Israel. Isr J Med Sci 16(9-10): 641-645
- Samet JM, Hunt WC, Lerchen ML, Goodwin JS (1988) Delay in seeking care for cancer symptoms: a population-based study of elderly New Mexicans. *J Natl Cancer Inst* **80**(6): 432 438
- Scottish Intercollegiate Guidelines Network (2003) Management of Colorectal Cancer. A National Clinical Guideline 67. Edinburgh: Scottish Intercollegiate Guideline Network
- Sladden MJ, Thomson AN (1998) How do general practitioners manage rectal bleeding? Aust Fam Physician 27(1-2): 78-82
- Sladden MJ, Thomson AN, Lombard CJ (1999) Rectal bleeding in general practice patients. Aust Fam Physician 28(7): 750-754
- Spasov GA (1978) Cause of late diagnosis in rectal cancer. Sov Med 2: 120-123
- Tanum G, Tveit K, Karlson KO (1991) Diagnosis of anal carcinoma doctor's finger still the best? Oncology 48: 383-386
- Turunen MJ, Peltokallio P (1982) Delay in the diagnosis of colorectal cancer. Ann Chir Gynaecol 71: 277 282
- Vineis P, Fornero G, Magnino A, Giacometti R, Ciccone G (1993) Diagnostic delay, clinical stage and social class: a hospital based study. *J Epidemiol Community Health* 47(3): 229 – 231
- Worden JW, Weisman AD (1975) Psychosocial components of lagtime in cancer diagnosis. J Psychosom Res 19: 69-79
- Young CJ, Sweeney JL, Hunter A (2000) Implications of delayed diagnosis in colorectal cancer. Aust N Z J Surg 70: 635-638
- Zaichuk AI (1980) Reasons for the late diagnosis of rectal cancer. Vrach Delo 2: 66-67